

ANDERSONSTOWN BRANCH

138 Andersonstown Road, Belfast, Antrim, BT11 9BY 028 9060 5200

andersonstown@ulsterpropertysales.co.uk



DETACHED RESIDENCE AND ANNEX @, 73 COLINGLEN

OFFERS OVER £395,000

A great opportunity to acquire this striking and substantial detached residence extending to around a most impressive 3500sqft, and commands this superior elevated position with extensive, well-maintained grounds of approximately ¼ of an acre that are surrounded by magnificent open countryside with a most impressive green backdrop as well as breathtaking elevated views towards the Mourne Mountains – while the home is ideally placed in a peaceful semi-rural location, it enjoys accessibility to every amenity one would need, from schools, shops and only around 5 minutes to an abundance of amenities in Andersonstown as well as being around 15 minutes to both Belfast & Lisburn city centres and both the International and City airports can be reached in under 20 minutes.

This home has the bonus of an eye-catching self-contained annex that is privately located with its own access and offers fantastic living space that could also be incorporated into the main house—the outstanding accommodation is briefly outlined below.

The main home has three large bedrooms (5 in total, including the annex) to include a notable principal bedroom that has a private, luxury en-suite shower room with decorative tiling and a handy storage/dressing room. Also on this floor is a sizeable, luxurious bathroom suite that has a roll-top bath, a separate shower cubicle, and underfloor heating as well as beautiful tiling.

On the ground floor, there is an impressive, bright, and airy living room that has an attractive fireplace with a wood-burning stove and a feature picture window that takes advantage of the elevated views. There is an additional family room that is substantial in size and has a beautiful solid wooden floor and provides perfect entertaining space; there is also a luxury fitted kitchen that is open plan to a large family dining area, and the property has access to a handy downstairs w.c. and separate utility room.

The independent annex has a good-sized living room and a sizeable kit



Key Features

- · Once-in-a-lifetime opportunity to purchase this extraordinary upgraded substantial detached residence extending to 3500 sq ft, which includes a most striking self-contained annex that has excellent accommodation.
- · Three great-sized bedrooms (5 in total, including an annex), a large principal bedroom with beautiful views and a private, luxury ensuite shower room, as well as a storage/dressing room
- Two large separate reception rooms to include a most impressive living room that has an attractive fireplace with a wood-burning stove and a feature picture window that takes advantage of elevated views. The additional family room is substantial in size
- · There is a oil-fired central heating system and UPVC double glazing as well as off-road car parking.
- · Close to the motorway, beautiful parklands and golf courses as well as schools and shops.

- · Superior elevated position with magnificent views as far as the Mourne Mountains, and the property enjoys this peaceful semi-rural location, yet all the amenities one would need are easily accessible, including schools, shops, and transport links, along
- Luxurious, upgraded, eye-catching white bathroom suite that has a separate shower cubicle, underfloor heating, and beautiful tiling.
- The annex has a good-sized living room with a wooden stripped floor and attractive cornicing as well as a sizeable kitchen/dining area and two bedrooms on the first floor along with a white bathroom suite that also has a separate shower cubicle. The main
- Colin Glen, Ireland's leading adventure park with its many attractions, is easily accessible, as is the spectacular Divis and Black Mountain, along with Slievenacloy Nature Reserve.





GROUND FLOOR

Upvc front door to;

ENTRANCE HALL

Wooden effect strip floor.

LIVING ROOM

25'9 x 14'5

Wooden effect strip floor, feature picture window, cornicing, centre rose, attractive fireplace, feature wood burning stove, wood panelling.

LUXURY KITCHEN OPEN PLAN TO DINING SPACE

25'0 x 10'10

Range of high and low level units, single drainer stainless steel 1 1/2 bowl sink unit. built-in oven. built-in hob. stainless steel extractor fan. spotlights, beautiful partially tiled walls an floor, granite work tops, integrated dishwasher, open plan to sizeable dining space / entertaining.

SEPARATE UTILITY ROOM

Plumbed for washing machine. range of low level built-in units. beautiful tiled floor.

DOWNSTAIRS W.C

Low flush w.c, pedestal wash hand basin, chrome effect sanitary ware, beautiful partially tiled walls and tiled floor, extractor fan.

LIVING ROOM

22'1 x 15'2

Solid wooden floor, cornicing, stairs to:

FIRST FLOOR

PRINCIPLE BEDROOM 1

18'0 x 18'0

Wood strip floor.

LUXURY ENSUITE SHOWER ROOM

Shower cubicle, electric shower unit, low flush w.c, pedestal wash hand basin, chrome effect towel warmer, chrome effect sanitary ware, extractor fan. velux window, beautiful tiled walls and floor.

DRESSING ROOM / **WARDROBE**

SIZEABLE LUXURIOUS WHITE BATHROOM SUITE

Feature roll top bath, separate large shower cubicle, thermostatically controlled shower unit, feature double sinks and extractor fan, storage units (wall hung), chrome effect sanitary ware, under floor heating, beautiful partially tiled walls and floor.

BEDROOM 2

14'10 x 11'10

Laminated wood effect floor.

BEDROOM 3

14'3 x 12'8

Wood strip floor, built-in robes, access via pull down ladder to roof-space.

Upvc double glazed front door to;

ENTRANCE PORCH

Tiled floor, hardwood glass panelled inner door to:

LIVING ROOM

18'3 x 13'0

Attractive fireplace, wood strip floor. cornicing, centre rose.

KITCHEN / DINING AREA 18'1 x12'10

Range of high and low level units, single drainer stainless steel 1 1/2 bowl sink unit, extractor fan, partially tiled walls and tiled floor, spotlights, open plan to sizeable dining space, (storage cupboard).

FIRST FLOOR

PRINCIPLE BEDROOM 1

18'3 x 13'3

Laminated wood effect floor, builtin robes.

BEDROOM 2

12'2 x 8'10

Laminated wood effect floor, Velux window, hotpress with storage.

WHITE BATHROOM SUITE

Bath with mixertaps, telephone hand shower, separate shower cubicle, electric shower unit, low flush w.c, wash hand basin and storage unit, chrome effect sanitary ware, towel warmer, velux window, partially tiled walls.

OUTSIDE

Front garden, paved sitting area to the front benefiting from magnificent elevated views. Extensive rear garden with mature trees






















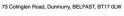




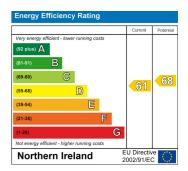












Questions you may have. Which mortgage would suit me best?

How much deposit will I need? What are my monthly repayments going to be?

To answer these and other mortgage related questions contact our mortgage advisor on 028 9060 5200.

Your home may be repossessed if you do not keep up repayments on your mortgage.

We DO NOT charge for initial mortgage consultations. We may charge a fee on completion depending on circumstances. Our typical fee is £250, however, please confirm with Mortgage Consultant at time of appointment.

Please note that we have not tested the services or systems in this property. Purchasers should make/commission their own inspections if they feel it is necessary.

ANDERSONSTOWN 028 9060 5200 BALLYHACKAMORE 028 9047 1515

BALLYNAHINCH 028 9756 1155

BANGOR 028 9127 1185 **CARRICKFERGUS** 028 9336 5986

CAVEHILL 028 9072 9270

DONAGHADEE 028 9188 8000

DOWNPATRICK 028 4461 4101 FORESTSIDE 028 9064 1264

GLENGORMLEY 028 9083 3295 **MALONE** 028 9066 1929

NEWTOWNARDS 028 9181 1444

RENTAL DIVISION 028 9070 1000



