CBRE NI
PART OF THE AFFILIATE NETWORK

Unit 24, Crescent Business Park, Lisburn, BT28 2GN



Unit 24, Crescent Business Park, Lisburn, BT28 2GN

CBRE NI PART OF THE AFFILIATE NETWORK

Key Benefits

- Business unit/workshop accommodation
- Located 1 mile from Lisburn city centre
- Onsite Car Parking

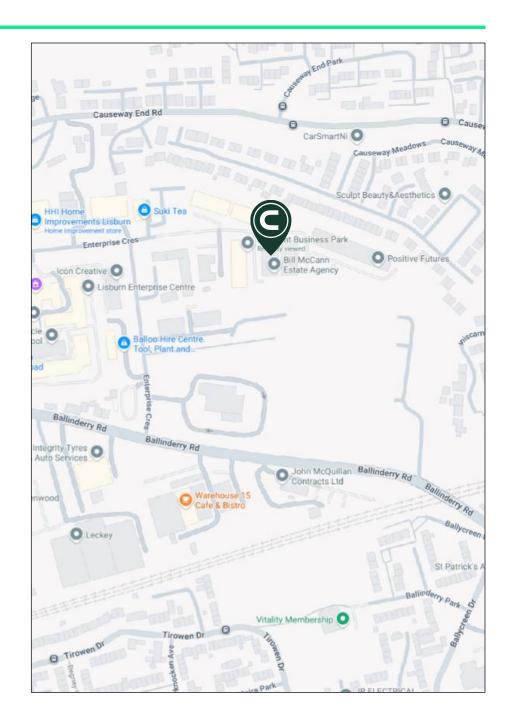
Location

The property is located in Crescent Business Park, approximately 1 mile from Lisburn city centre and 10 miles south of Belfast city centre. The premises provide ease of access to the M1 motorway which connects the North and South of the province. Neighbouring occupiers include Haldane Fisher, Okto Technologies, Pegasus Orthotics Limited. Suki Tea and APS Aluminium.

Description


The property offers approximately 2,222 sq ft of storage/workshop space, with first floor office accommodation. The unit benefits from both single and double door access.


The ground floor consists of an open plan workshop and/or storage space extending to approximately 1,000 sq ft with a reception area and two stores. Finishes include suspended ceilings, recessed fluorescent lighting, a heating/cooling system. The 1st floor is accessed via a rear staircase and comprises an open plan office with two private offices to the front and a kitchen. Finishes include carpeted floors, LED lighting, heating/cooling system and radiators.



CBRE NI
PART OF THE AFFILIATE NETWORK

Unit 24, Crescent Business Park, Lisburn, BT28 2GN







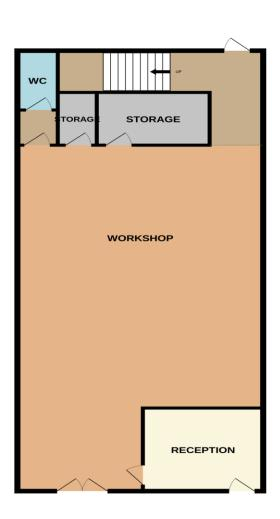


CBRE NI
PART OF THE AFFILIATE NETWORK

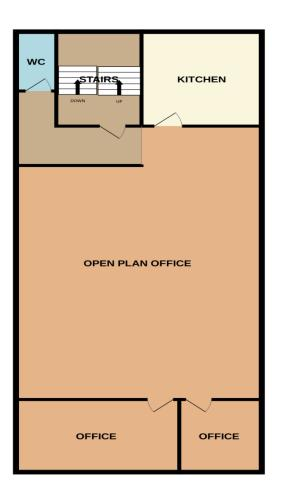
Unit 24, Crescent Business Park, Lisburn, BT28 2GN

Floor Plans

GROUND FLOOR



1ST FLOOR



Unit 24, Crescent Business Park, Lisburn, BT28 2GN



Tenure

| Rent | £17,500 per annum exclusive | |
|-----------------------|--|--|
| Term | Negotiable | |
| Repairs/ Insurance | Full repairing and insuring basis. Current budget of approximately at £702 per annum | |
| Service Charge | A service charge will be levied to cover external repairs and maintenance to common areas etc. Current budget of approximately £1,019 per annum. | |

Rateable Value

We have been advised by Land and Property Services that the estimated rateable value is £10,900. The rate in the £ for 2024/25 is £0.547184 therefore, the estimated rates payable for 2024/25 is £5,964.31.

VAT

All prices are quoted exclusive of VAT, which may be payable.

AML


CBRE NI are required to obtain evidence of the identity and proof of address of potential purchasers/tenants as part of mandatory anti-money laundering checks.

Accommodation

| Area | | | |
|-------------------------------|-------------|------------|--|
| Ground Floor Workshop | 1,053 sq ft | 97.8 sq m | |
| Ground Floor Store | 95 sq ft | 8.8 sq m | |
| 1 st Floor Office | 935 sq ft | 86.9 sq m | |
| 1 st Floor Kitchen | 139 sq ft | 12.9 sq m | |
| Total | 2,222 sq ft | 206.4 sq m | |

EPC

A copy of the EPC certificate is available below and can be made available on request.





Unit 24, Crescent Business Park, Lisburn, BT28 2GN



Contact the Joint Agents:



Lisa McAteer

T: 0792 0188 003

E: lisa.mcateer@cbreni.com

Rory Kelly

T: 0755 7760 331

E: rory.kelly@cbreni.com



Falloon Estate Agents

T: 028 9266 3396

E: admin@falloonestateagents.com

© 2021 CBRE, Inc. All rights reserved. This information has been obtained from sources believed reliable, but has not been verified for accuracy or completeness. You should conduct a careful, independent investigation of the property and verify all information. Any reliance on this information is solely at your own risk. CBRE and the CBRE logo are service marks of CBRE, Inc. All other marks displayed on this document are the property of their respective owners, and the use of such logos does not imply any affiliation with or endorsement of CBRE. Photos herein are the property of their respective owners. Use of these images without the express written consent of the owner is prohibited.



