For Sale

Asking Price: £850,000





11 Ballyhartfield Road, Ballyclare, BT39 0RB

Description

Ballyhartfield Road is a pleasant semi rural location a short drive from the popular village of Templepatrick and the sought after town of Ballyclare with its host of local amenities and excellent schooling. Nearby motorway networks provide excellent provincial connections North and South with Belfast City Centre circa 20 minutes and both airports easily accessible

The property which was constructed in 1970 provides deceptively spacious and well presented accommodation which extends to approximately 7000 sq ft

The ground floor provides a host of reception room accommodation including a magnificent drawing/dining room, living room, music room, family room and spacious kitchen/living/dining together with utility room and two cloakrooms

Externally the property is positioned on an excellent site accessed via electric gates extending to 1 acre with generous lawns, rear patio and superb parking

Viewing is by private appointment through our Belfast Office on 02890 668888.


Accommodation

GROUND FLOOR

ENTRANCE PORCH/CONSERVATORY: 16' 7" x 6' 6" (5.05m x 1.98m) tiled floor, double doors to –

Special Features & Services

- Attractive Detached Family Home
- Deceptively Spacious and Well Presented Accommodation extending to approximately 7000 sq ft
- Gracious Reception/Drawing/Dining Room
- Three Further Reception Rooms
- Front Porch/Conservatory
- Kitchen with Aga open to Casual Living/Dining Areas
- Five Double Bedrooms
- Principal Bedroom with Dressing Room
- Four Ensuites and Large Family Bathroom
- Utility Room
- Two Downstairs Cloakrooms
- Oil Fired Central Heating
- Double Glazing
- Detached Double Garage/Workshop
- · Generous Parking accessed via electric gates
- Spacious Site extending to 1 acre with well manicured lawns
- Popular and Convenient Semi Rural Location close to Templepatrick and Ballyclare
- Motorway Networks accessible in 2 minutes
- Belfast City Centre 20 mins
- · Viewing by Private Appointment



DRAWING ROOM/DINING: 36' 2" x 20' 0" (11.02m x 6.1m)

Attractive Feature Fireplace with cast iron Rayburn open fire, oak flooring





LIVING ROOM: 30' 0" x 18' 6" (9.14m x 5.64m) Wood Burning stove, wooden floor, large dual aspect windows





MUSIC ROOM:

19' 9" x 19' 9" (6.02m x 6.02m)

Attractive Fireplace, tiled hearth, open fire, large dual aspect windows

FAMILY ROOM:

29' 9" x 19' 9" (9.07m x 6.02m)

Cast Iron Fireplace, wood burning stove, large dual aspect windows

KITCHEN/LIVING/DINING:
34' 6" x 19' 8" (10.52m x 5.99m)
Large custom dresser unit and range of high and low level units, four oven Aga Range, inset sink, 4 ring hob, electric oven, integrated dishwasher, part granite worktops









REAR HALLWAY:

13' 9" x 9' 2" (4.19m x 2.79m)

CLOAKROOM:

13' 9" x 9' 2" (4.19m x 2.79m) Low flush WC, pedestal wash hand basin

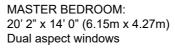
UTILITY ROOM: 19' 8" x 10' 9" (5.99m x 3.28m) Oil Fired Boiler, plumbed washing machine

CLOAKROOM:

Low flush WC, wash hand basin

FIRST FLOOR





DRESSING ROOM: 17' 6" x 11' 1" (5.33m x 3.38m) Built in mirrored sliderobe

Fully tiled, low flush WC, large vanity unit with mirrored cabinets above, electric shower enclosure









BEDROOM:

19' 5" x 19' 2" (5.92m x 5.84m) Dual aspect windows

ENSUITE:

Fully tiled, low flush WC, electric shower, wash hand basin and vanity unit

BEDROOM:

17' 3" x 11' 2" (5.26m x 3.4m) Built in wardrobe

ENSUITE:

Partially tiled white suite, panelled bath with overhead electric shower, low flush WC, wash hand basin and large vanity unit

BEDROOM:

19' 9" x 19' 3" (6.02m x 5.87m) Dual aspect windows

ENSUITE

Fully tiled, low flush WC, electric shower, wash hand basin and vanity unit

BEDROOM:

19' 9" x 13' 6" (6.02m x 4.11m)

Dual aspect windows, built in wardrobe













POTENTIAL ENSUITE/CURRENTLY STORAGE:

BATHROOM:


Fully tiled, raised panelled bath, mixer taps, telephone hand shower, low flush WC, pedestal wash hand basin ,bidet

OUTSIDE

Generous site extending to 1 acre, electric gates, lawns, patio and excellent parking. The garden has a number of mature fruit trees as well as the greenhouse and summerhouse.

DOUBLE GARAGE/WORKSHOP: 36' 1" x 19' 6" (11m x 5.94m)

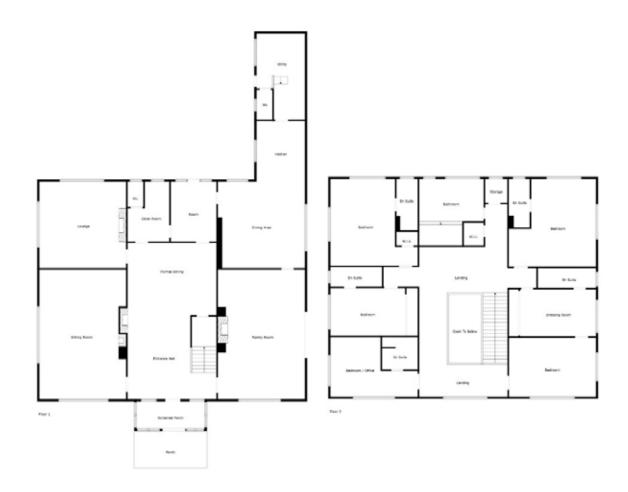
Accessed via electric doors











VALUER

Mark Leinster

Simon Brien - South Belfast 525 Lisburn Road, Belfast Co. Antrim, BT9 7GQ

T: 028 9066 8888

E: southbelfast@simonbrien.com

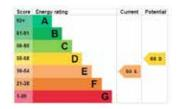
MORTGAGE ADVICE

For free independent advice on mortgages talk to Crawford Mulholland 503 Lisburn Road, Belfast, Co. Antrim, BT9 7EZ

T: 028 9066 5544

E: office@crawfordmulholland.com







simonbrien.com

Simon Brien Residential for themselves and for the Vendors or Lessors of the property whose agents they are give notice that; i) these particulars are given without responsibility of Simon Brien Residential or the Vendors or Lessors as a general outline only, for the guidance of prospective purchasers or tenants, and do not constitute the whole or any part of an offer or contract, ii) Simon Brien Residential cannot guarantee the accuracy of any description, dimensions, references to condition, necessary permissions for use and occupation and other details contained herein and any prospective purchasers or tenants should not rely on them as statements or representations of fact but must satisfy themselves by inspection or otherwise as to the accuracy of each of them; iii) no employee of Simon Brien Residential has any authority to make or give any representation or warranty or enter into any contract whatsoever in relation to the property, iv) VAT may be payable on the purchase price and/or rent, all figures are quoted exclusive of VAT, intending purchasers or lessees must satisfy themselves as to the applicable VAT position, if necessary by taking appropriate professional advice; v) Simon Brien Residential will not be liable, in negligence or otherwise, for any loss arising from the use of these particulars.