

DONAGHADEE BRANCH

33 Parade, Donaghadee, BT21 OHE

028 9188 8000

donaghadee@ulsterpropertysales.co.uk




2 WARREN COVE, DONAGHADEE, BT21 OGS Located off the exclusive Warren Road in Donaghadee, this stunning home is one of six in the Warren Cove Development and is within walking distance to all local amenities and the beautiful promenade and seafront.

Donaghadee has recently enjoyed a rejuvenation scheme, with many of the historical monuments, buildings and promenade being modernised and finished to a good standard. The centre of the town has a plethora of good restaurants, coffee shops and independent retailers and along with its community feel, location and range of housing, is fast becoming the place to live in North Down.

On entering this exceptional home, there is a sense of space and light and this continues throughout the property. With adaptable accommodation and beautiful views from front and rear, it will appeal to a variety of clients, especially those looking for a relaxed lifestyle and coastal living.

Finished to an extremely high standard internally and externally and with private access to a beautiful beach, this really is luxury living at its finest and we recommend a viewing at your earliest convenience.



Key Features

- Luxury Living With High Specification And Sea Views
- Beautifully Finished Internally And Externally
- Private Access To Beach Via Gated Walkway
- Integral Garage And Full Landscaping Scheme

- Fantastic Location Within Walking Distance To Donaghadee Town Centre
- Open Plan Kitchen/Living/Dining Area
- Gas Fired Central Heating And uPVC Double Glazed Windows
- Electric Gate And Tarmac Driveway For Multiple Vehicles





Accommodation Comprises:

Entrance Hall

Ceramic tiled floor, cornicing, feature panelled walls and built in cloakroom.

Lounge

16'8" x 23'11"

Wood effect tiled floor, feature panelled walls, cornicing, double doors to front and gas fireplace with stone surround and marble hearth.

Dining Room

15'5" x 9'10"

Wood effect tiled floor.

WC

White suite comprising low flush wc, wall mounted wash hand basin with mixer taps, tiled floor and part tiled walls.

Kitchen / Living / Dining 29'6" x 16'4"

Luxury fitted kitchen with traditional soft close drawers and doors, Quartz work tops and upstands, undermounted stainless steel sink with mixer tap, full length integrated fridge, full length integrated freezer, range cooker with seven ring gas hob and extractor hood, island with undermounted stainless steel sink with boiling water tap, space for seating, storage and integrated wine fridge, under lighting, integrated dishwasher, space for dining, space for family area, tiled floor, recessed spotlighting, feature pendant lighting over island, electric blinds and double patio doors to rear garden.

Utility Room

6'6" x 6'10"

Luxury range of high and low level units with quartz worksurfaces, washing machine, tumble dryer, undermounted stainless steel sink unit with mixer tap, tiled floor, recessed spotlighting and extractor fan.

First Floor

Landing

Bedroom 1

22'3" x 11'9"

Juliette balcony.

Ensuite

White suite comprising low flush wc, vanity unit with sink, storage and mixer taps, walk in shower enclosure with overhead shower, wall mounted radiator, feature light mirror, recessed spotlighting, extractor fan, part tiled walls and tiled floor.

Bedroom 2

16'4" x 9'10"

Jack and Jill Ensuite

White suite comprising low flush wc, vanity unit with sink, storage and mixer taps, tiled bath with overhead shower, wall mounted radiator, feature light mirror, recessed spotlighting, extractor fan, part tiled walls and tiled floor.

Bedroom 3

15'5" x 11'9"

Bedroom 4

16'4" x 9'10"

Ensuite

White suite comprising low flush wc, vanity unit with sink, storage and mixer taps, walk in shower enclosure with overhead shower, wall mounted radiator, feature light mirror, recessed spotlighting, extractor fan, part tiled walls and tiled floor.

Second Floor

Landing

Eaves storage, storage cupboard and roofspace access.

Bedroom 5 / Playroom

26'2" x 11'5"

Eaves storage.

Bedroom 6 / Study

18'0" x 9'10"

Shower Room

White suite comprising low flush wc, vanity unit with sink, storage and mixer taps, walk in shower enclosure with overhead shower, wall mounted radiator, feature light mirror, recessed spotlighting, extractor fan, part tiled walls and tiled floor.

Outside

Front - Tarmac driveway for multiple vehicles, electric gates, area in lawn, paved walkway, sensor lighting and stoned bedding area.

Rear - Fully enclosed area in lawn, paved entertaining area, landscaping scheme, outside light and tap.

Garage

Electric roller door.

Heating

Mechanical heat recovery ventilation, ground floor underfloor heating, gas fired central heating.























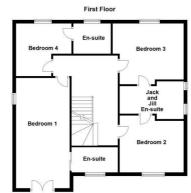


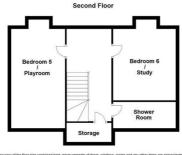


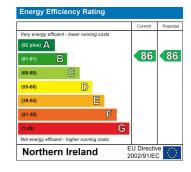












Questions you may have. Which mortgage would suit me best?

How much deposit will I need? What are my monthly repayments going to be?

To answer these and other mortgage related questions contact our mortgage advisor on 028 9188 8000.

Your home may be repossessed if you do not keep up repayments on your mortgage.

We DO NOT charge for initial mortgage consultations. We may charge a fee on completion depending on circumstances. Our typical fee is £250, however, please confirm with Mortgage Consultant at time of appointment.

Please note that we have not tested the services or systems in this property. Purchasers should make/commission their own inspections if they feel it is necessary.

ANDERSONSTOWN 028 9060 5200

BALLYHACKAMORE 028 9047 1515

BALLYNAHINCH 028 9756 1155

BANGOR 028 9127 1185

CARRICKFERGUS 028 9336 5986

CAUSEWAY COAST 0800 644 4432

CAVEHILL 028 9072 9270

DONAGHADEE 028 9188 8000 DOWNPATRICK 028 4461 4101

FORESTSIDE 028 9064 1264 GLENGORMLEY

MALONE 028 9066 1929 **NEWTOWNARDS** 028 9181 1444

RENTAL DIVISION 028 9070 1000



