

#### PORTGLENONE

# GLENCOMBE WOOD

#### DETACHED AND SEMI-DETACHED COUNTRY HOMES



 $Country\ Convenience\ with\ a\ rustic\ charm.....$ 



## HOME TO THE GOOD LIFE...

"Few villages boast an ancient woodland, a modern marina, picturesque walkways and a thriving community with amenities and activities. However, Portglenone is just that place."

Set in beautiful surroundings, Portglenone is a bustling market village set amongst the beauty and splendour of the Bann Valley, where the eponymous river cuts through lush Co. Antrim countryside.

The development is an ideal mix of Detached and Semi-Detached Homes, each defined by Georgian-styled architecture showcased throughout the attractive render and honeycoloured brick exteriors.

If you're looking for authentic country living, a convenient location and the highest quality home, you're in the right place.

Developed by the home building experts at JFM Construction, every detail of your home has been carefully considered to ensure your home is of the highest build, location and design standard.











# COUNTRY CONVENIENCE AND RUSTIC CHARM...

Discover the perfect blend of traditional beauty and modern comfort at Glencombe Wood, designed to deliver an exceptional living experience inside and outdoors. Every home has a Georgian-styled design marked by symmetry and proportion, presenting a sophisticated and timeless aesthetic. An attractive kerbside appeal continues inside, with each interior providing a superb layout and a comprehensive turnkey specification.

Residents can enjoy the social aspects of a multifunctional open-plan kitchen, dining, and living area leading to a private garden. Also, there is space for some quiet calm in a separate family-sized lounge area. Each home uses sash-style windows throughout to maximise natural light and keep interior spaces warm and inviting.

Glencombe Wood is less than a mile from Portglenone, a village that offers the perfect blend of lifestyle and convenience There's a large Eurospar supermarket, pharmacies, cafés, restaurants and family-run bakeries and butchers. There are local nurseries and primary schools, and the Village's location gives access to excellent secondary-level schools and colleges in Ballymena and Magherafelt.

The River Bann is a vital feature of the Village, and it provides relaxing riverside walks, paddle-boarding, kayaking and fishing literally on your doorstep. Glencombe Wood is just a few minutes from the riverside Fisherman's Walk, a stunning 6km pathway - this connects to the ancient woodland of Portglenone Forest with majestic scenery and a choice of walks within the grounds.

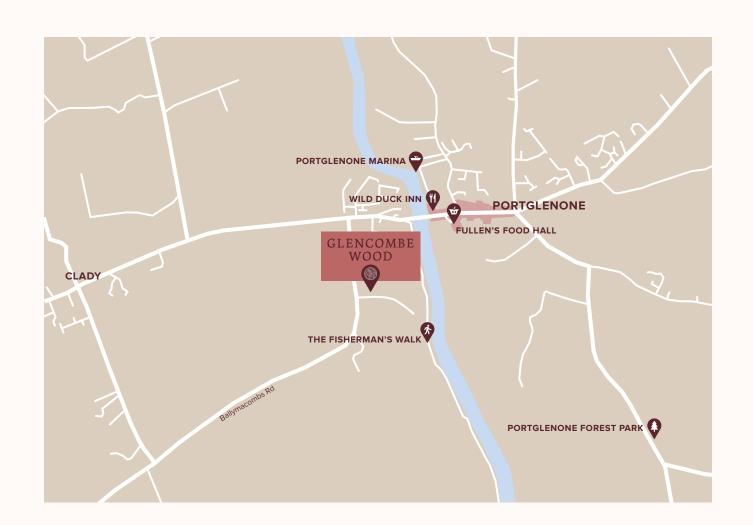
While Portglenone enjoys a peaceful country splendour, it enjoys easy access just 10 miles from Magherafelt, Ballymena and Randalstown, all connecting to the M2 Motorway network. Belfast is 33 miles to the south, a 45 minutes commute by car, or avail of the bus and rail routes from Ballymena.





# LOCATION MAP

Portglenone Main St	900ms
Portglenone Forest Park	2 miles
Ballymena	9 miles
Magherafelt	10 miles
Randalstown	10 miles
M2 Motorway	14 miles
Belfast International Airport	24 miles
Belfast	33 miles



## **SPECIFICATION**





#### **INTERNAL FEATURES**

- » Internal decor, walls and ceilings painted along with the internal woodwork
- » Moulded/Bevelled skirting
- » Modern internal doors with quality ironmongery
- » Smoke, heat and carbon monoxide detectors
- » A comprehensive range of electrical sockets
- » Connection sockets for BT and terrestrial channels
- » Provision made for future satellite connections
- » Fibre optic broadband in place (if available)
- » Oil fired central heating system
- » Thermostatically controlled radiators

Positive input system

#### KITCHEN

- » A choice of quality kitchen doors, work top colours and handles.
- » Integrated appliances to include electric hob, oven, extractor unit and free standing fridge/freezer
- » Washing machine included

#### **BATHROOM AND ENSUITE**

- » Contemporary white sanitary ware with chrome fittings
- » Thermostatically controlled shower in the bathroom.
- » Thermostatically controlled shower in ensuite.


#### FLOOR COVERS AND TILING


- » Ceramic floor tiling in kitchen/ dining area
- » Carpet or wood effect flooring to all other rooms
- » Ceramic floor tiling to bathroom, ensuite and WC (where appropriate)
- » Full-height tiling to shower enclosure and around bath (where applicable)
- » Splash back tiling to bathroom, ensuite and WC basins

#### **EXTERNAL FEATURES**

- » High standard of floor, wall and loft insulation to ensure minimal heat loss
- » Tarmac driveway (where appropriate)

- » Maintenance-free composite front door
- » Maintenance-free uPVC energy-efficient double glazing with a lockable system (where applicable)
- » Rear garden top soiled & sown out
- » Front garden landscaped in keeping with the rest of the development
- » Doorbell
- » Outside tap
- » Brick sets to rear patio doors
- » Extensive landscaping of common areas
- » Timber fencing and walling to rear boundaries (where appropriate)
- » Feature external lighting to the front door
- » 10-year structural warranty





## THE ALEXANDER



#### GROUND FLOOR

1. Lounge	ounge 19' 1" x 11' 8"		8' 5" x 5' 7"
2. Kitchen/Dining 19' 1" x 14' 4"		5. WC	6' 0" x 3' 11"
3. Sunroom	11' 8" x 12' 10"		



6. Master Bedroom	16' 2" x 12' 2"	10. Bedroom Four	12' 4" x 9' 5"
7. Ensuite	7' 5" x 6' 3"	11. Bathroom	12' 6" x 6' 5"
8. Bedroom Two	12' 10" x 11' 5"	12. Hot Press	4' 1" x 3' 1"
9 Redroom Three	12' 4" × 9' 5"		

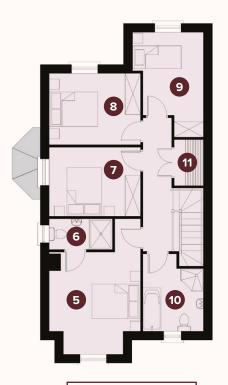


## THE DE COURCY



1. Lounge	17' 10" × 11' 9"
2. Kitchen/Dining	22' 9" x 19' 9"
3. Utility/Pantry	6' 7" x 3' 11"
4. WC	6' 11" x 3' 4"

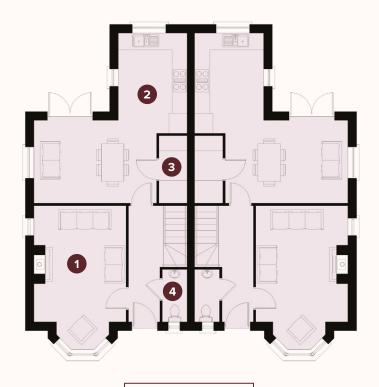
GROUND FLOOR



5.	Master Bedroom	14' 5" x 11' 9"	9. Bedroom Four	13' 5" x 9' 1"
6.	Ensuite	8' 2" x 3' 11"	10. Bathroom	8' 0" x 7' 9"
7.	Bedroom Two	11' 9" x 8' 10"	11. Hot Press	4' 11" x 3' 11"
8	Redroom Three	11' 9 x 8' 10"		

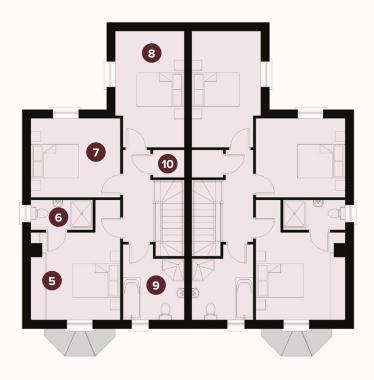


## THE BLUEBELL



## GROUND FLOOR

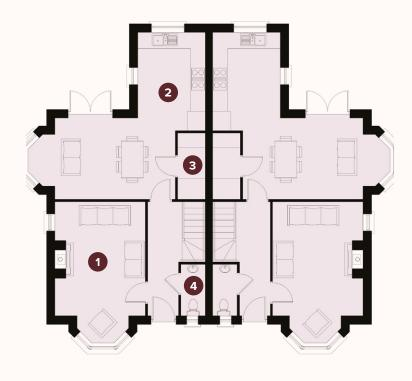
1.	Lounge	15' 3" x 12' 2"
2.	Kitchen/Dining	31' 4" x 22' 11"
3.	Utility Room	8' 10" x 3' 11"
<del></del>	WC	6' 11" × 3' 3"



5. Master Bedroom	15' 9" x 11' 9"	9. Bathroom	8' 1" × 8' 0"
6. Ensuite	8' 2" x 3' 11"	10. Hot Press	3' 11" x 3' 7"
7. Bedroom Two	11' 9" x 10' 5"		
8. Bedroom Three	15' 3" x 9' 1"		

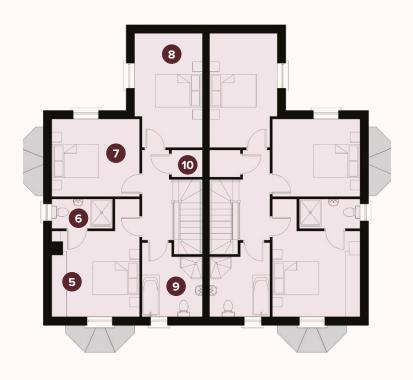


## The Mallow



## GROUND FLOOR

1. Lo	unge	15' 3" x 12' 1"
2. Ki	tchen/Dining	31' 4" x 22' 11"
3. Ut	ility Room	8' 10" x 3' 11"
4. W	 С	6' 11" x 3' 3"



5. Master Bedroom 15' 9" x 11' 9"		9. Bathroom	8' 1" x 8' 0"
6. Ensuite	8' 2" x 3' 11"	10. Hot Press	3' 11" x 3' 7"
7. Bedroom Two	11' 9" x 10' 5"		
8. Bedroom Three	15' 3" x 9' 1"		



NOTES			
NOTEO			

PORTGLENONE

# GLENCOMBE WOOD

These particulars do not constitute any part of an offer or contract. None of the statements contained in these particulars are to be relied on as statements or representations of fact and intending purchasers must satisfy themselves by inspection or otherwise as to the correctness of each of the statements contained in these particulars. All measurements of area are quoted as Net Sales Area which is calculated in accordance with the RICS Code of Measuring Practice (6th Edition) APP 21. House type elevations and internal detail (including but not exclusively) configurations of kitchens, bathrooms and wardrobes may be subject to alteration from those illustrated without prior notification. Purchasers should satisfy themselves as to the current specification at the time of booking. The Vendor does not make or give, and neither the Selling Agent, nor any person in their employment, has any authority to make or give any representation or warranty whatever in relation to any property. Artist's impressions and internal photographs are for illustration only. Plans are not to scale and all dimensions shown are approximate.





**028 7965 0693** jfmconstruction.com info@jfmconstruction.com