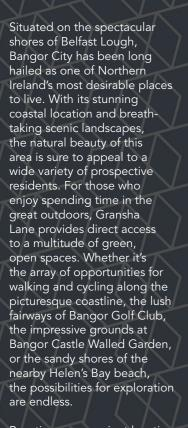
# Gransha Lane

OFF GRANSHA ROAD BANGOR Nestled just off the Gransha Road, in the charming seaside city of Bangor, the exclusive new development of Gransha Lane provides homeowners with the once in a lifetime chance to experience comfortable and luxury living all within a convenient and accessible, sought-after location.



Boasting a convenient location at the heart of County Down, the homes at Gransha Lane offer easy access to everything a homeowner may need. With an abundance of amenities nearby, residents certainly don't have far to travel to reach the very best facilities. From the selection of shops at Bloomfield Shopping Centre, to the variety of locally situated cafés, pubs and restaurants, Gransha Lane is just a stones throw away from the hub of activity that can be found within Bangor City. A number of excellent schools, both primary and secondary, are positioned just a short distance away, including the highly regarded Bangor Grammar School which is located right on the doorstep.

With plenty of opportunities to engage in recreational activities, Gransha Lane is at the gateway to a life of excitement and adventure. Notably, the Bangor Marina not only offers homeowners a chance to slow down and appreciate the impressive medley of docked boats while partaking in an afternoon stroll, but also affords residents the chance to experience life on the water thanks to the numerous possibilities for sailing at Ballyholme Yacht Club and countless prospects for participation in many other water activities.





Bangor Marina at Sunset



SOMETHING TO OFFER FOR EVERYONE Showcasing a collection of thoughtfully designed and expertly crafted residences, the homes at Gransha Lane are truly in a league of their own. Offering a selection of nine detached properties, Gransha Lane is the ideal choice for a range of buyers, including young professionals and growing families wishing to settle down in an unparalleled area with a tight-knit community.

Striking the perfect blend of spaciousness, elegance and comfort, it goes without saying that these residences reflect an outstanding living environment. Boasting generous layouts, each home provides ample space for modern family life. Featuring contemporary design elements throughout, the properties at Gransha Lane have a fresh and inviting atmosphere, perfect for hosting and entertaining guests, as well as kicking back and relaxing at the end of a long day. Equipped with a luxury turn-key finish, everything is in place for homeowners to make an immediate and seamless move, ensuring that residents of Gransha Lane feel right at home from day one within their new property.

Perfectly positioned for those making the daily commute, the homes at Gransha Lane are situated just a short drive away from the neighbouring towns of Newtownards and Holywood, in addition to benefitting from a close proximity to Belfast's city centre. With excellent road links, and easy access to Bangor Train Station providing public rail transport, homeowners can experience hassle-free travel wherever they may need to visit. If a commute to further afield is required, the George Best City Airport can be found in just over a twenty-minute drive.

III

۵.

Site 1 Type Al

## WELCOME HOME

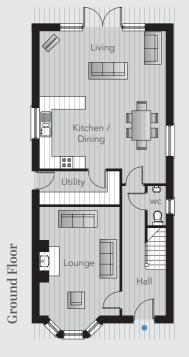
Site 2 Type B

Site 3 Type C





## Type A1



#### **Ground Floor**

Entrance Hall	
Lounge (plus bay)	16′11″ x 12′5″
Kitchen / Dining	19'7" x 11'3"
Living	19'7" x 10'2"
Utility Room	12′5″ x 5′2″
WC	

Juil-in Robe Bed 2 Bed 3 Bed 3

First	Floor			
Ensuit Bedro Bedro Bedro	om 2 om 3 om 4	14'8" 10'1" 10'1"	x x x x x	3'11 9'2" 8'1" 8'4"
Bathro	oom	8'2"	х	6′5″

Sites 1 & 8 Total Floor Area: 1,540 sq. ft. Approx. Site 8 includes a Garage







Site 2 Total Floor Area: 1,530 sq. ft. Approx. Plus Garage



#### Ground Floor

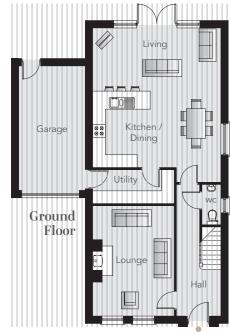
Entrance Hall Lounge Kitchen / Dining Living Utility Room WC Garage

## Type B

16'11" x 12'5" 19'7" x 11'3" 19'7" x 10'2" 12'5" x 5'2"	Master Bedroom Ensuite Bedroom 2 Bedroom 3 Bedroom 4 Bathroom	13'7" x 9'2" 9'2" x 3'11" 14'8" x 9'2" 10'1" x 8'1" 10'1" x 8'4" 8'2" x 6'5"
--	--	---



## Type C



## Maste First Floor Bed 2

13'7" × 9'2" 9'2" × 3'11" 14'8" × 9'2" 10'1" × 8'1" 10'1" × 8'4"

8′2″ x 6′5″

#### **Ground Floor**

Ground Floor		First Floor
Entrance Hall Lounge (plus bay) Kitchen / Dining Living Utility Room WC Garage	16'11" x 12'5" 19'7" x 11'3" 19'7" x 10'2" 12'5" x 5'2"	Master Bedroom Ensuite Bedroom 2 Bedroom 3 Bedroom 4 Bathroom

Site 3 Total Floor Area: 1,530 sq. ft. Approx. Plus Garage

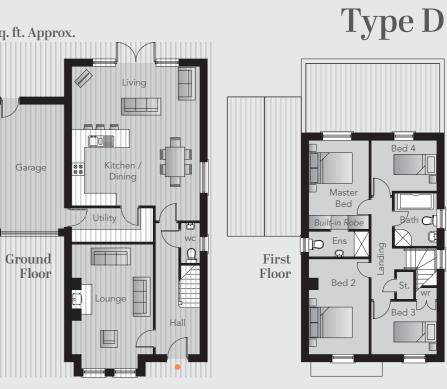






### ${\bf Site}\,4$

Total Floor Area: 1,540 sq. ft. Approx. Plus Garage



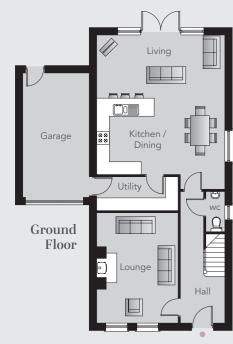
#### Ground Floor

Entrance Hall Lounge (plus bay) Kitchen / Dining 16'11" x 19'7" x Living Utility Room WC Garage

16'11" x 12'5" 19'7" x 11'3" 19'7" x 10'2" 12'5" x 5'2"	Master Bedroom Ensuite Bedroom 2 Bedroom 3 Bedroom 4 Bathroom	13'7" × 9'2" 9'2" × 3'11" 14'8" × 9'2" 10'1" × 8'1" 10'1" × 8'4" 8'2" × 6'5"
	Bathroom	82 X 0 3



## Type E



# D First Floor

#### **Ground Floor**

First Floor 13'7" x 9'2" 9'2" x 3'11" 14'8" x 9'2" 10'1" x 8'1" 10'1" x 8'4" Entrance Hall Master Bedroom 16'11" x 12'5" 19'7" x 11'3" 19'7" x 10'2" Lounge Ensuite Kitchen / Dining Bedroom 2 Living Bedroom 3 Utility Room 12'5" x 5'2" Bedroom 4 WC 8'2" x 6'5" Bathroom Garage



Site 5

Plus Garage

Total Floor Area: 1,530 sq. ft. Approx.



#### Site 6

Total Floor Area: 1,540 sq. ft. Approx. Plus Garage



#### Ground Floor

Entrance Hall Lounge (plus bay) Kitchen / Dining Living Utility Room WC Garage

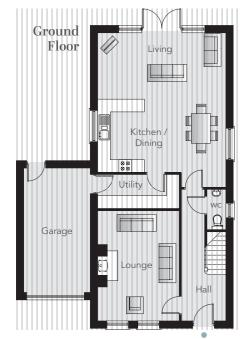




Master Bedro   16'11" x 12'5" Ensuite   19'7" x 11'3" Bedroom 2   19'7" x 10'2" Bedroom 3   12'5" x 5'2" Bedroom 4   Bathroom Bathroom	500m 13'7" x 9'2" 9'2" x 3'11" 14'8" x 9'2" 10'1" x 8'1" 10'1" x 8'4" 8'2" x 6'5"
--	--



## Type B1

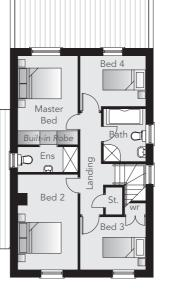


#### **Ground Floor**

Entrance Hall Lounge Kitchen / Dining Living Utility Room WC	16'11" x 12'5" 19'7" x 11'3" 19'7" x 10'2" 12'5" x 5'2"	Master Be Ensuite Bedroom Bedroom Bedroom Bathroom
Garage		

First Floor Maste Bed D

	First Floor	
'11" x 12'5" 9'7" x 11'3" 9'7" x 10'2" 2'5" x 5'2"	Master Bedroom Ensuite Bedroom 2 Bedroom 3 Bedroom 4 Bathroom	13'7" x 9'2" 9'2" x 3'11" 14'8" x 9'2" 10'1" x 8'1" 10'1" x 8'4" 8'2" x 6'5"






Site 7

Plus Garage

Total Floor Area: 1,530 sq. ft. Approx.



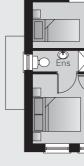




## Type F

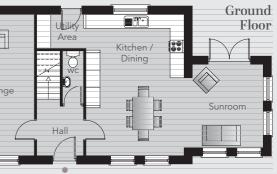
Site 9 Total Floor Area: 1,450 sq. ft. Approx. Plus Detached Garage

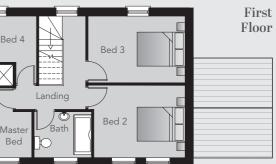




#### Ground Floor

Entrance Hall Lounge (plus bay) Kitchen / Dining Utility Area Sunroom WC





19'7"	х	12′0″
19'7"	х	13′7″
8′0″	х	6'10"
11′6″	х	9′10″

- Master Bed (max) Ensuite Bedroom 2 (min) Bedroom 3 Bedroom 4 Bathroom
  - 11′6″ x 9′7″ 9'7" x 4'3" 12'8" x 10'0" 13'6" x 9'3" 9′7″ x 7′5″ 8'0" x 6'4"

//	
r	
17	
/	
1	
17	
/	
1	
r	
4	
1	
11	
r	
4	
/ 7	
r	
1	
4	
$\gamma$	
$\gamma$	
ľ	
Ţ	
}	
}	
}	
}	
}	

## LUXURY TURNKEY **SPECIFICATION**



#### **KITCHEN & UTILITY**

- Impressive high quality modern units with Blum Antaro soft close drawers & doors, Exorna flat slab handless doors and 12mm stone work surfaces
- Integrated electrical appliances to include induction hob, NEFF hide / slide oven, microwave, integrated undermount extractor fan, integrated 70/30 Indesit fridge/freezer and integrated Indesit dishwasher
- Under wall unit lighting High Neck Chrome or Brushed steel taps
- 100mm matching upstands to worktops + splashback
- Soft close pull out bin 40mm lamanite tops to utility

#### BATHROOM, ENSUITE & WC

- Contemporary designer white sanitary ware with chrome fittings Sanitaryware package with vanity unit
- to ensuite and illuminated mirrors to bathroom and ensuite Full wall tiling to bathroom and ensuite

#### HEATING

- Gas fired central heating – energy efficient combination boiler which provides instant hot water on demand Underfloor heating to ground floor of houses with radiators to first floor and towel radiators to bathroom and ensuite Thermostatically controlled radiators

#### FLOORING

- Floor tiling to Kitchen and utility areas, bathroom and ensuite floors Laminate wooden floors to entrance hall, ground floor WC and sunroom area to rear of property Carpets to lounge, stairs, landings and bedrooms

#### INTERNAL FEATURES


- Internal walls and ceilings painted along with the internal woodwork Contemporary internal doors with quality ironmongery Recessed energy efficient LED downlighting to kitchen, WC, bathroom and ensuite Comprehensive range of electrical sockets with x1 USB connections fitted to the lounge, kitchen, sunroom and master bedroom TV connections to lounge, kitchen / dining, all bedrooms and sunroom (where applicable) Smoke, heat and carbon
- monoxide detectors Certified Burgular alarm

#### EXTERNAL FEATURES

- Facing brick to front elevation of some houses with a 600mm return to both sides
- Roughcast render to all garages, render houses and all other elevations
- as per CGIs Grey uPVC windows and doors to
- all houses and garages outside, white pvc inside
- Plaster Bands and Recon Stone arches to around front doors Flat Anthracite concrete roof
- tiles to houses and garages with complementary ridges
- Uninsulated manual roller doors
- to all garages In Roof 2.4kW Solar PV Installation to each house
- Electric car charging point available as an optional extra
- Feature external lighting to front door - External lighting to sunroom and garage door

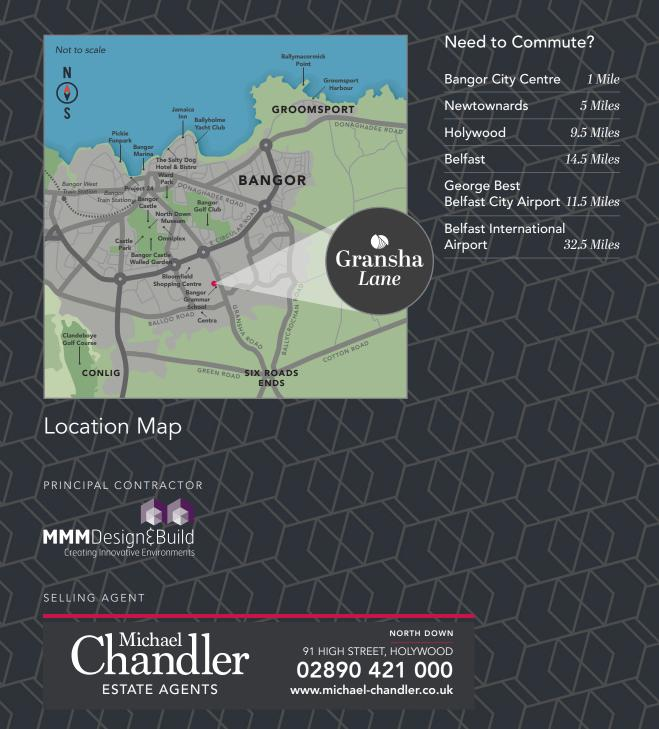
#### WARRANTY

NHBC 10 year home warranty



only and represent the style of finish





In compliance with Consumer Protection from Unfair Trading and Business Protection from Misleading Marketing Regulations, please note that any visual or pictorial representations as featured in this brochure such as 3D computer generated images are purely intended as a guide for illustrative, concept purposes only and often may be subject to change. Any floor plans and site layouts used are not to scale and all dimensions are approximate and subject to change. Also note the brochure does not feature exact location or presence of specific or detailed items such as street lighting, sub stations or full finishes etc. All specific details to your chosen plot or immediate boundaries etc. should be checked with the agent, developer, or your legal advisor prior to purchase. Copyright notice: All rights reserved. The contents of this brochure may not be reproduced, copied, redistributed, or otherwise made available in whole or part without the prior written consent from the developer.