# "HOLLIE ROSE COTTAGE" 65 CARRICKLONGFIELD ROAD AUGHNACLOY DUNGANNON CO. TYRONE BT69 6DJ



#### working harder to make your move easier

26 Church Street, Dungannon, Co.Tyrone, N. Ireland BT71 6AB

T: (028) 8772 6992 F: (028) 8772 6460 E: tom@tomhenryandco.com

### A SUPERIOR DETACHED RESIDENCE ON MOST FANTASTIC ELEVATED SITE

TOM HENRY & CO ARE PLEASED TO BRING TO THE MARKET THIS SUPERIOR DETACHED 4 BEDROOM, 2 RECEPTION ROOM, 4 BATHROOM, COUNTRY RESIDENCE SITUATED ON AN ENVIABLE ELEVATED SITE EXTENDING TO CIRCA. 1.1 ACRES.

THE PROPERTY WAS BUILT BESPOKE CIRCA. 2004 FOR ITS CURRENT OWNERS AND HAS BEEN METICULOUSLY MAINTAINED EVER SINCE. THIS IMMPRESSIVE PROPERTY IS THOUGHTFUL IN DESIGN AND OFFERS SPACIOUS, VERSATILE ACCOMMODATION IDEAL FOR MODERN FAMILY LIVING & ENTERTAINING.

A SEPARATELY ACCESSED YARD WITH LARGE SHED / SHEDS (APPROX. 200 SQ M / 2150 SQ FT) AND CIRCA. 3 + ACRES OF FORESTED LANDS TO REAR IS ALSO AVAILABLE TO PURCHASE FOR THOSE WISHING TO RUN A BUSINESS FROM HOME (S.T.P.P.) OR MAY ALSO APPEAL TO THOSE SIMPLY SEEKING SPACE TO GROW! (MAY BE SOLD IN ONE OR TWO LOTS TO SUIT).

#### "A GORGEOUS RESIDENCE ON A SITE TO MATCH WITH UNRIVALLED POTENTIAL"



### GUIDE PRICE: £329,950 DWELLING / £99,950 STORES & LANDS

FLOOR PLANS AND ACCOMMODATION IN BRIEF OVERLEAF...

### www.tomhenryandco.com

## **PROPERTY FEATURES...**

- > A GORGEOUS DETACHED RESIDENCE ON A SIMPLY FANTASTIC SITE.
- ELEVATED SITE EXTENDING TO CIRCA. 1.1 ACRES.
- OPTION TO PURCHASE SEPARATELY ACCESSED ADJOINING YARD WITH SHEDS & CIRCA. 3 + ACRES OF FORESTED LANDS IF DESIRED.
- ➤ 3 4 BEDROOMS DEPENDING REQUIREMENTS.
- ▶ BEDROOM 4 CURRENTLY UTILIZED AS A HOME OFFICE / STUDY.
- > 2 BEDROOMS ENSUITE.
- > DWELLING ACCESSED VIA A PILLARED & REMOTE GATED ENTRANCE.
- GENEROUS TARMAC FORECOURT PARKING TO FRONT.
- ➢ RAISED, PART COVERED PAVIA TERRACE TO FRONT.
- REMOTELY GATED ACCESS TO CONCRETE AREA TO REAR TO DOUBLE CARPORT.
- > MATURE GARDENS SURROUND PROPERTY.
- > ORCHARD WITH FRUIT TREES APPLE, PEAR, CHERRY & PLUM.
- ➤ U.P.V.C. DOUBLE GLAZED WINDOWS.
- ➤ U.P.V.C EXTERNAL DOORS.
- CLADDING TO FASCIA & SOFFITS.
- ➢ OIL FIRED CENTRAL HEATING.
- OAK SKIRTINGS & ARCHITRAVES.
- > OAK PANELLED INTERNAL DOORS.
- STUNNING BESPOKE OAK KITCHEN UNITS WITH GRANITE WORK TOPS.
- ➢ KITCHEN WITH ISLAND UNIT & FEATURE BEAMS.
- SITTING ROOM WITH OPEN FIREPLACE.




### **PROPERTY FEATURES CONTINUED...**

- SUNROOM / DRAWING ROOM WITH GLASS FRONTED STOVE.
- > POWDER ROOM WITH WET ROOM TYPE SHOWER.
- > FAMILY BATHROOM WITH STRIKING PEDESTAL BATH.
- ➢ FLOOR & WINDOW COVERINGS INCLUDED IN SALE.
- A BREATHTAKING COUNTRY RESIDENCE EVEN WITHOUT THE POTENTIAL OF THE YARD & ADDITIONAL LANDS.
- > TRULY AN OPPORTUNITY NOT TO BE MISSED.

## **DWELLING HOUSE & GARDENS:**



## GUIDE PRICE: £329,950



DISPLAY NICHES. TILED FLOOR.

**RECEPTION HALL:** COMPOSITE EXTERNAL DOOR WITH GLAZED PANELS & SUNBURST. COVING TO CEILING. CENTRE & DOWN LIGHTING TO CEILING. ILLUMINATED MIRRORED



COVERED SUN TERRACE / VERANDA: PAVIA STEPS & TERRACE. EXTERNAL LIGHTING.





#### SITTING ROOM:


DUAL ASPECT. GEORGIAN STYLE GLAZED DOUBLE DOORS TO / FROM ENTRANCE HALL. COVING TO CEILING. CENTRE & DOWN LIGHTING TO CEILING. OPEN FIREPLACE WITH MARBLE SURROUND. TILED FLOOR.





#### KITCHEN / FAMILY DINING:

FITTED HIGH & LOW LEVEL BESPOKE OAK UNITS WITH GRANITE WORK TOPS. TILED INGLENOOK HOUSING "RANGEMASTER" COOKER WITH WOODEN OVER MANTLE. PELMET WITH DOWN LIGHTING OVER DOUBLE CERAMIC SINK WITH MIXER TAP FITTING. INTEGRATED DISHWASHER. NO. 2 INTEGRATED FRIDGES. ISLAND UNIT WITH FEATURE BEAM AND LIGHTING OVER. LARDER UNIT. WINE RACKING. DOWN LIGHTING TO CEILING. TILED FLOOR. DINING AREA WITH VIEWS OVER FRONT GARDEN.











1

LET

TOM HENRY &CCC estate agent

THE PARTY IS

TS IS TOM HEN &CO tate agents working harder to make your move easie 0 E &CO estate agents working harder to make your move easier

DRAWING ROOM / SUNROOM: SOLID FUEL GLASS FRONTED STOVE IN BRICK SURROUND WITH WOODEN MANTLE & TILED HEARTH. DOUBLE FRENCH DOORS TO FRONT PATIO AREA. DOWNING LIGHTING TO CEILING. TILED FLOOR.



REAR LOBBY:

U.P.V.C. EXTERNAL DOOR TO REAR PORCH WITH GLAZED TOP PANEL. PART TIMBER PANELLING TO WALLS. TILED FLOOR.

STORAGE CUPBOARD:





MASTER BEDROOM: TO REAR. DOWN LIGHTING TO CEILING. TILED FLOOR.



POWDER ROOM / SHOWER ROOM:

WASH BASIN WITH TILED SPLASH BACK. TOILET. FULLY TILED WET ROOM TYPE SHOWER. HEATED TOWEL RAIL. TILED FLOOR.

UTILITY ROOM: FITTED LOW LEVEL UNITS. S.S. SINK & DRAINER WITH MIXER TAP FITTING. TILED SPLASH BACK. PLUMBED FOR A.W.M. SPACE FOR TUMBLE DRYER. TILED FLOOR. X-FAN.





#### ENSUITE:

WHITE SUITE. SHOWER. TOILET. WASH HAND BASIN. HEATED TOWEL RAIL. DOWN LIGHTING. TILED WALLS. TILED FLOOR. X-FAN.



#### BEDROOM 2:

TO SIDE. COVING & DOWN LIGHTING TO CEILING. TILED FLOOR.








ENSUITE:

WHITE SUITE. SHOWER. FEATURE FLOATING SINK. TOILET. COVING & DOWN LIGHTING TO CEILING. TILED WALLS. TILED FLOOR. X-FAN.





STUDY / OFFICE / BEDROOM 4: TO FRONT. FITTED STORAGE TO INCLUDE BOOK CUPBOARDS, SHELVING, ETC. DOWN LIGHTING TO CEILING. TILED FLOOR.



BEDROOM 3: TO REAR. CURRENTLY USED AS PLAY ROOM. DOWN LIGHTING TO CEILING. TILED FLOOR. VIEWS TO REAR OF DWELLING. DOWNLIGHTING TO CEILING. LOW LEVEL WALL PANELLING. FITTED STORAGE WITH DRAWERS, CUPBOARD & DISPLAY SHELVING. TILED FLOOR. X-FAN. H. TO M FE TOM HENRY &CO estate agents working harder to make your move easier 44 A . A HENRY & HENRY LOVE A HONE 2222 HENRY HENRY

HOTPRESS: WALK-IN. SHELVED. ELECTRIC LIGHT. TILED FLOOR.

#### BATHROOM: WHITE SUITE. TOILET. FREE-STANDING PEDESTAL BATH. HIS & HERS SINKS WITH ILLUMINATED MIRRORS OVER. ELECTRIC SHAVER SOCKET. COVING &

#### ROOF SPACE:

ACCESSED VIA LADDER. VELUX WINDOWS. FLOORED FOR STORAGE.

#### OUTSIDE:

SITUATED ON A TRULY ENVIABLE, ELEVATED SITE EXTENDING TO CIRCA. 1.1 ACRES & ACCESSED VIA AN ELECTRIC GATED & PILLARED ENTRANCE. TARMAC DRIVEWAY & PARKING TO FRONT.





GARDENS TO FRONT LAID TO EXTENSIVE LAWNS & MATURE SHRUBBERY WITH GRAVELLED BEDS. SUMMER HOUSE / GARDEN STORE. PAVIA PATIO AREAS. EXTERNAL LIGHTING.

ELECTRIC GATES TO REAR CONCRETE YARD & CARPORTS.

STORE / BOILER HOUSE: OIL FIRED BURNER. BEAM VACCUUM UNIT. RADIATOR. ELECTRIC LIGHT. TILED FLOOR.

COVERED AREA / DOUBLE CARPORT. CONCRETE FLOOR. LOG STORAGE. ELECTRIC LIGHT & POWER POINTS.


RAISED PAVED PATIO AREA. HERB / VEGETABLE GARDEN.

EXTERNAL WATER TAPS.







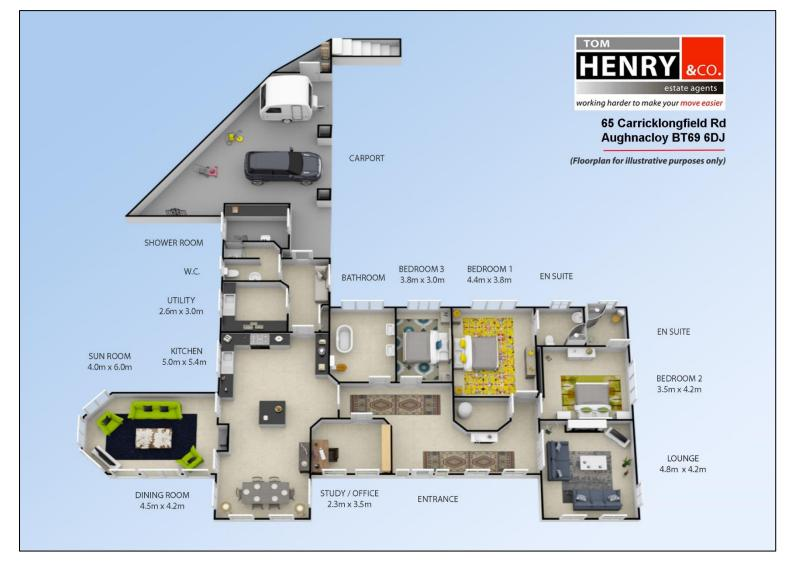


TOM HENRY &co. estate agents






FLOORPLANS FOR I.D. PURPOSES ONLY.



# YARD, SHEDS & FORESTED LANDS: GUIDE PRICE: £99,950



#### **ACCOMMODATION IN BRIEF...**

APPROACHED VIA A SEPARATE LANEWAY / ACCESS.

GRAVELLED YARD WITH MULTIPLE POWER POINTS & WATER TAPS.

SEPARATE SEPTIC TANK. SEPARATE METERED WATER & ELECTRIC.

SHED: 60 FT x 30FT. ROLL-UP DOOR AND PEDESTRIAN ACCESS. CONCRETE FLOOR. ELECTRIC LIGHTS AND POWER POINTS.

LOFT: WITH TOILET & WASH HAND BASIN. STORE ROOMS, WORK SHOPS / OFFICE SPACE.

EXTENSION TO STORE: 40FT x 30FT. ROLL-UP DOOR.

CONTAINER STORE: ROLL-UP DOOR.









FLOORPLANS FOR I.D. PURPOSES ONLY.

		<image/> <text><text><text><text></text></text></text></text>	WORKS 4.0m x	
Score	Energy rating	Current	Potential	Thinking of selling or renting your home?
92+ 81-91	B			TOM HENRY &CO. estate agents
69-80	С			Want to know what your property is worth?
55-68	D	60 D	66 D	<ul> <li>Free no obligation pre sale/ pre let valuation.</li> <li>Market leading sales record.</li> <li>Commutition sales 8 membres of the sales</li> </ul>
39-54	E			<ul><li>&gt; Competitive sales &amp; rental rates.</li><li>&gt; RICS member firm.</li></ul>
21-38	F			<ul> <li>&gt; Professional &amp; efficient service.</li> <li>&gt; Over 100 years local combined experience.</li> </ul>
1-20		G		SALES / LETTINGS / MANAGEMENT / VALUATIONS / MORTGAGE ADVICE

#### N.B.

Tom Henry & Company Limited gives notice to anyone who may read these particulars as follows. These particulars do not constitute any part of an offer or contract. Any intending purchasers or lessees must satisfy themselves by inspection or otherwise to the correctness of each of the statements contained in these particulars. We cannot guarantee the accuracy or description of any dimensions, texts or photos which also may be taken by a wide camera lens or enhanced by photo shop All dimensions are taken to the nearest 5 inches / 0.5 acres. Descriptions of the property are inevitably subjective and the descriptions contained herein are given in good faith as an opinion and not by way of statement of fact. Tom Henry & Co. have not tested any equipment, apparatus, fittings or services and cannot verify that these are in working order and do not offer any guarantees on their condition.

#### VALUATIONS.

Should you be considering the sale of your own property we would be pleased to arrange through our office a Free Valuation and advice on selling without obligation.