
3 & 4 BEDROOM DETACHED AND SEMI DETACHED HOMES







CRAIGAVON

EXPLORE, ENJOY, LIVE.



HILMARK HOMES








HILMARK HOMES

Every Hilmark Home is designed to blend naturally with its environment and complement the surrounding architecture but Ballynamoney View takes our Move-In Ready homes to the next level.

Contemporary and stylish designs are our trademark and Ballynamoney View presented us the unique opportunity to make the very most of the exceptionally stunning countryside surrounding the area.

Constructed by skilled local craftsmen using carefully selected materials, every element in each new Hilmark Home is carefully considered for the best possible build. We've taken particular care at Ballynamoney View to integrate large windows in your



.....







new home to take full advantage of the breathtaking views and make the most of the natural light.

We also give you the opportunity to add your own personal touch to the finished design by choosing from our Style and Refine ranges.

Ballynamoney View combines aspirational living and a desirable location to create a once in a lifetime opportunity for those seeking a balance between work, family life and recreation.

Hilmark Homes promises your new home will always be unique, always considered and always built for you.








A New Start.

Ballynamoney View showcases comfort and convenience and offers its residents the easy access to an abundance of exciting things to see and do in the area.

Situated as part of the 'Craigavon Urban Area' along with neighbouring Craigavon and Portadown, Ballynamoney View is perfectly positioned offering modern family life in an unparalleled area to explore the outdoors. Whether it's a family day out at Tannaghmore Gardens and Animal Farm, walking or cycling the Parkland of Craigavon Lakes or the abundance of facilities at South Lake Leisure Centre, this area truly has it all for a variety of buyers.













Residents of Ballynamoney View certainly don't have far to travel whether it is a shopping trip to Rushmere Shopping Centre with over 70 stores to choose from, Marlborough Retail Park or the hub of activity for all ages at Airtastic Entertainment Centre.

Homeowners can benefit from easy accessibility for an array of employment with Silverwood Business Park, Seagoe Industrial Park and Craigavon Area Hospital all a short drive away!

Ballynamoney View with its exclusive range of detached and semi-detached homes with the very best of modern living, perfectly suited for an array of home buyers.

SPECIFICATION

As you would expect from such an outstanding scheme, the comprehensive, modern turnkey specification of Ballynamoney View offers the very best in terms of quality products and stylish finishes.

Kitchens & Utility Rooms

0004

- High quality units with choice of soft close drawer, door styles and colours. Choice of worktop and handle
- Integrated appliances to include gas hob, electric oven, extractor hood, fridge/freezer and dishwasher
- Integrated washing machine in kitchen where there is no utility room
- LED lighting to underside of kitchen units
- Recessed LED down lighters to kitchen ceiling
- Plumbing and electric supply for washing machine in utility room

Internal Features

- Internal décor, walls and ceilings painted 1 colour from palette of colours
- Multi fuel Stove with hearth
- Mains supply smoke, heat and Carbon Monoxide detectors
- Moulded skirting and architraves
- Painted internal doors with chrome ironmongery
- Comprehensive range of electrical sockets, switches, TV and telephone points
- Wiring for fibre optic internet to property
- Wiring for future satellite point
- Natural gas central heating with zoned heating and a highly energy efficient gas boiler
- Pressurised hot water system
- Integral Alarm System
- High thermal insulation and energy efficiency rating

Bathrooms, En-suites & WC's

- Contemporary white sanitary ware with chrome fittings
- Thermostatically controlled Shower over bath
 with screen door where applicable
- Separate shower enclosure with thermostatically controlled shower where applicable
- Heated chrome towel radiator to main bathroom and ensuite
- LED recessed downlighters to main bathroom and ensuite

Floor Coverings & Tiling

- Ceramic wall tiling between kitchen units
- Porcelain tiled floor to kitchen/dining area, utility, hall, bathroom, en-suite and WC
- Full height porcelain wall tiles to shower enclosure
- Porcelain wall tiles to wet areas, at bath and sinks
- Carpets with underfelt to lounge, bedrooms, stairs and landing

External Features

- Soft landscaping to front gardens (where applicable) in keeping with other houses in the development. Planting to be carried out Spring/Summer (Weather dependant)
- Timber frame construction
- Rear gardens rotovated and seeded in planting season (weather permitting)
- Bitmac driveway
- uPVC double glazed windows with lockable system
- Composite front doors with painted finish
- Outside water tap
- Boundary fencing to side and rear of gardens
- Feature external lighting to front and rear doors
- 10 year NHBC structural warranty

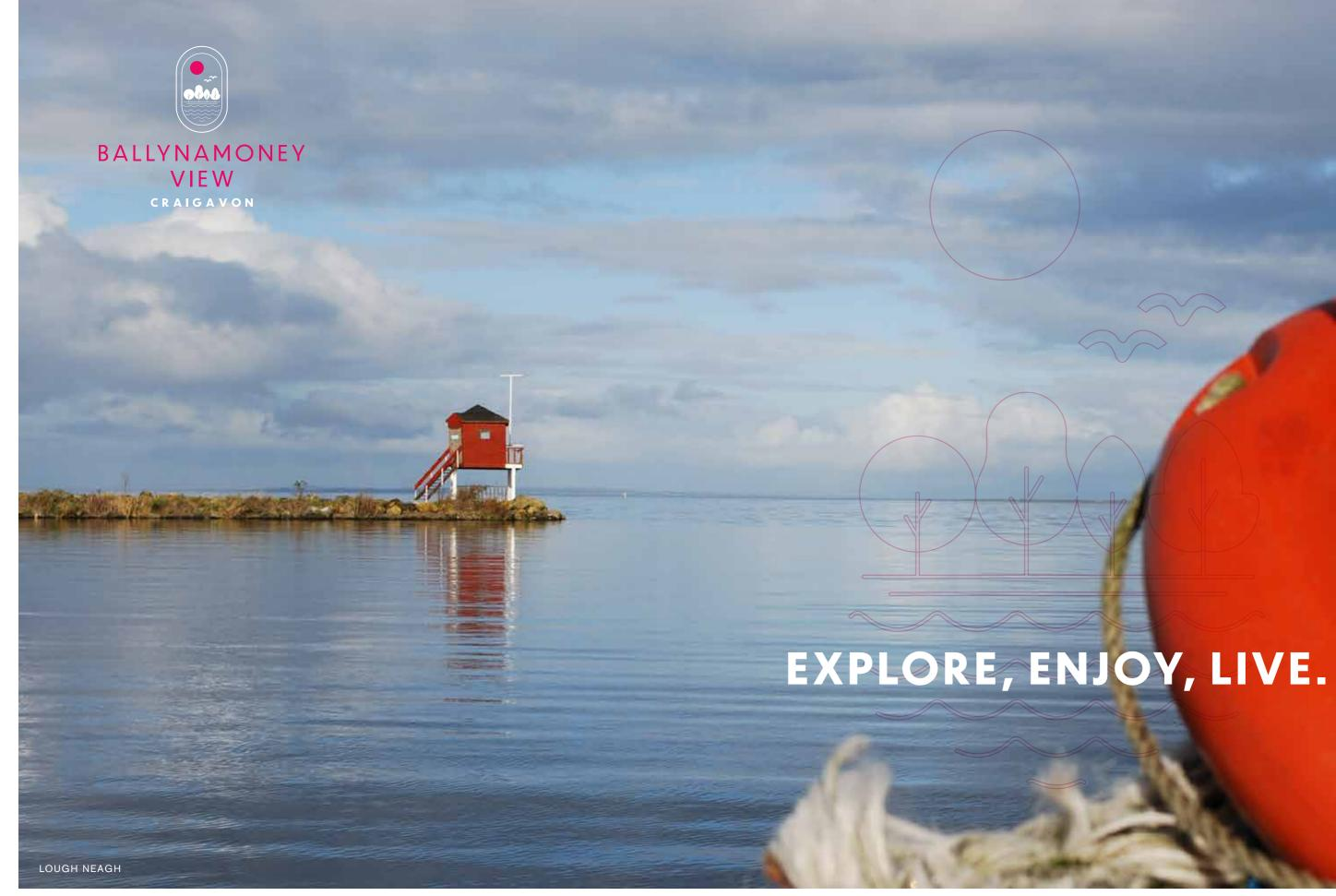
Additional Info

Additional options from the Refine range may be considered but will only be incorporated into the property if a binding contract is in existence between all parties at the required stage of construction. This specification is for guidance only and may be subject to variation. Although Hilmark Homes take extreme care to ensure that all information given in this document is accurate, the contents do not form part of, constitute a representation, warranty, or part of, any contract. Hilmark Homes maintain the right to alter or amend any details should we require to do so.

A management company will be set up by the developer and each homeowner will be a member. An annual fee will be payable to the management company to allow for the maintenance and insurance of the common areas.











The Ringwood	Four Bedroom Detached home Plots: 1, 31, 48, 51, 140, 145, 148, 151
The Newton	Four Bedroom Detached home Plots: 100, 128, 129
The Seaforde	Four Bedroom Detached home Plots: 112, 114, 115, 122, 127, 138, 139, 146, 147, 149, 150
The Wicker	Four Bedroom Semi-Detached home Plots: 123, 124, 125, 126
The Sheldrake	Four Bedroom Semi-Detached home Plots: 49, 50
The Meadow	Three Bedroom Detached home Plots: 110, 113
The Hemlock	Three Bedroom Detached home Plots: 111
The Hudson	Three Bedroom Semi-Detached home Plots: 141
The Westchester	Three Bedroom Semi-Detached home Plots: 142
The Carmen	Three Bedroom Semi-Detached home Plots: 2, 3, 116, 117, 118, 119, 120, 121, 130, 131, 132, 133, 134, 135, 136, 137, 143, 144
The Delaware	Three Bedroom Semi-Detached home Plots: 29, 30





ORIENTATION





The Ringwood - Four Bedroom Detached Home - 1482 SqFt

- With Optional Garden Room - 1603 SqFt

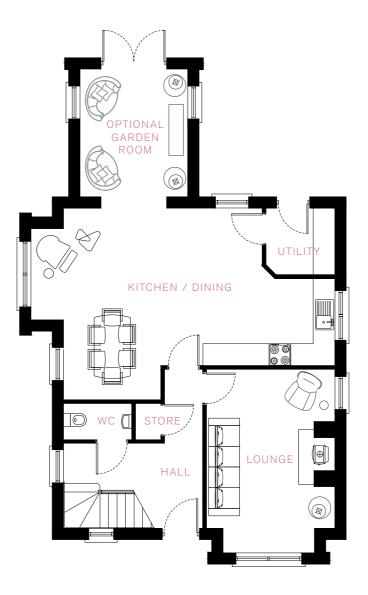
PLOTS: 1, 31, 48, 51, 140, 145, 148, 151



PLEASE NOTE:

Garden Rooms are an additional cost and subject to availability on plot. Please refer to your selling agent and site map.

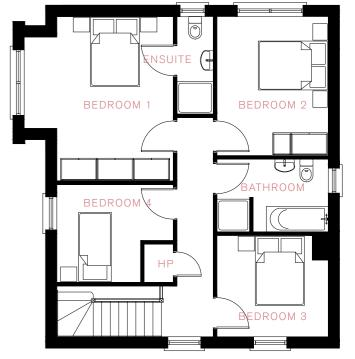
* All dimensions are based on the maximum room width and length.



Ground Floor

Lounge	16'6" x 11'7"	5.03 x 3.52m
Kitchen/Dining	27'5" x 17'3"	8.36 x 5.26m
Optional Garden Room	11'5" x 9'9"	3.49 x 2.96m
Utility	_	_
WC	-	_





Bedroom 1 Ensuite	14'9" x 13'5" —	4.50 x 4.08m —
Bedroom 2	12'7" x 10'0"	3.83 x 3.04m
Bedroom 3	10'0" × 9'1"	3.04 x 2.77m
Bedroom 4	10'5" x 8'10"	3.18 x 2.69m
Bathroom	-	_

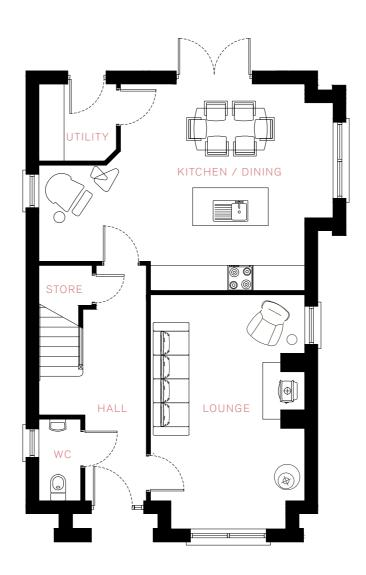


- Four Bedroom Detached Home - 1395 SqFt

PLOTS: 100, 128, 129



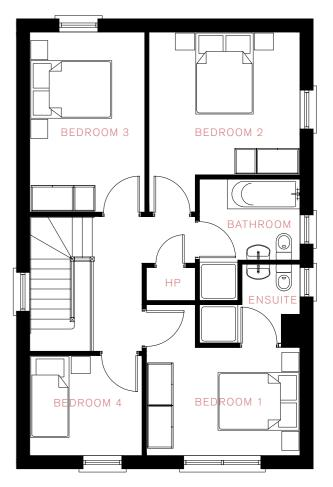
* All dimensions are based on the maximum room width and length.



Ground Floor

Lounge	18'3" x 12'0"	5.57 x 3.66m
Kitchen/Dining	23'0" x 16'2"	7.01 x 4.93m
Utility	_	_
WC	_	_





Bedroom 1 Ensuite	11'9" x 11'7" —	3.58 x 3.53m —
Bedroom 2	13'10" x 11'7"	4.21 x 3.53m
Bedroom 3	13'10" x 8'10"	4.21 x 2.69m
Bedroom 4	8'8" × 7'8"	2.64 x 2.33m
Bathroom	_	_



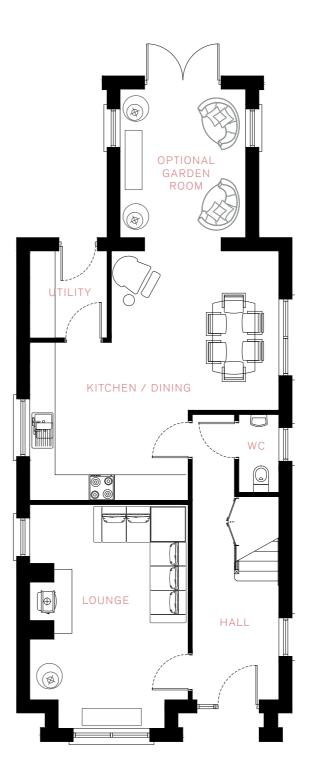
- Four Bedroom Detached Home - **1360 SqFt** - With Optional Garden Room - **1482 SqFt**

PLOTS: 112, 114, 115, 122, 127, 138, 139, 146, 147, 149, 150



PLEASE NOTE: Garden Rooms are an additional cost and subject to availability on plot. Please refer to your selling agent and site map.

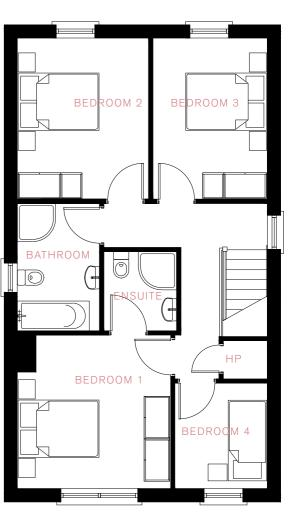
* All dimensions are based on the maximum room width and length.



Ground Floor

Lounge	17'3" x 12'2"	5.27 x 3.72m
Kitchen/Dining	19'4" x 19'4"	5.90 x 5.90m
Optional Garden Room	11'6" × 9'9"	3.50 x 2.96m
Utility	_	_
WC	_	_






Bedroom 1 Ensuite	11'10" x 11'10" —	3.61 x 3.60m —
Bedroom 2	12'4" x 10'2"	3.77 x 3.09m
Bedroom 3	12'4" x 8'10"	3.77 x 2.68m
Bedroom 4	8'0" x 7'1"	2.44 x 2.16m
Bathroom	_	_

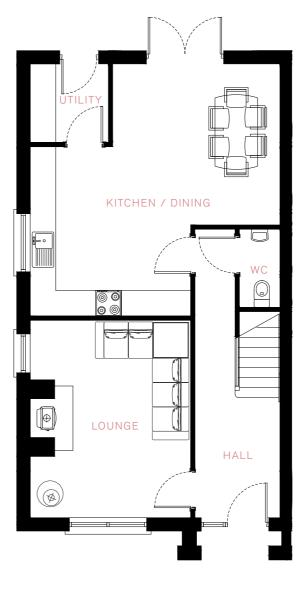


• The Wicker - Four Bedroom Semi-Detached Home - 1330 SqFt

PLOTS: 123, 124, 125, 126



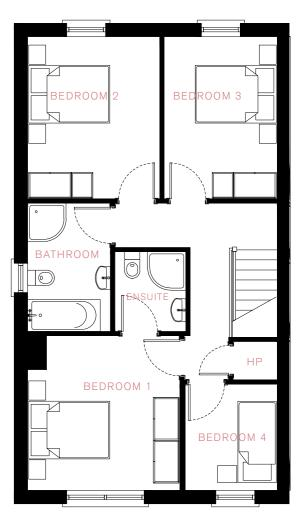




Ground Floor

Lounge	15'1" x 12'2"	4.59 x 3.72m
Kitchen/Dining	19'5" x 19'2"	5.91 x 5.83m
Utility	_	_
WC	_	_





Bedroom 1 Ensuite	11'11" x 11'7" —	3.62 x 3.53m —
Bedroom 2	12'5" x 10'2"	3.78 x 3.09m
Bedroom 3	12'5" x 8'7"	3.78 x 2.62m
Bedroom 4	8'1" x 7'2"	2.46 x 2.18m
Bathroom	_	_

The Sheldrake - Four Bedroom Semi-Detached Home - 1274 SqFt

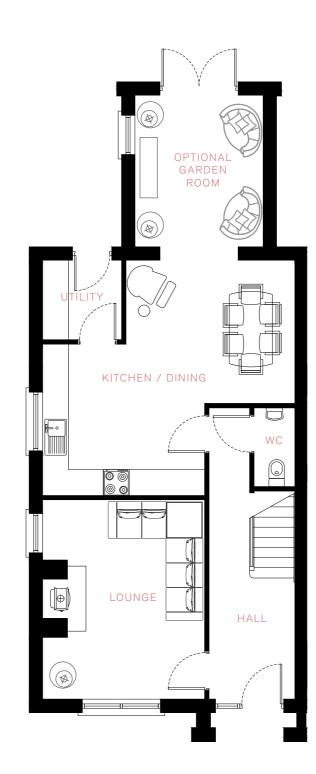
- With Optional Garden Room - 1396 SqFt

PLOTS: 49, 50



PLEASE NOTE: Garden Rooms are an additional cost and subject to availability on plot. Please refer to your selling agent and site map.

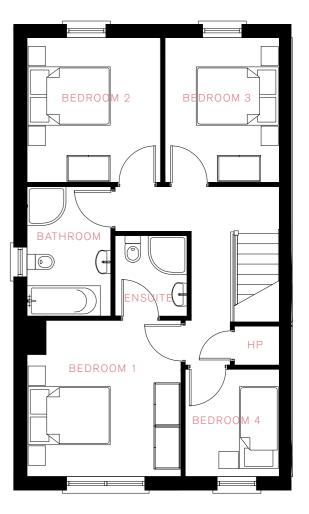
* All dimensions are based on the maximum room width and length.



Ground Floor

Lounge	15'1" x 12'2"	4.59 x 3.72m
Kitchen/Dining	19'2" x 17'11"	5.83 x 5.46m
Optional Garden Room	11'6" x 9'9"	3.50 x 2.96m
Utility	_	-
WC	_	-





11'11" x 11'9" —	3.62 x 3.57m —
11'0" x 10'2"	3.35 x 3.10m
11'0" × 8'8"	3.35 x 2.65m
8'2" x 7'1"	2.49 x 2.16m
_	_
	— 11'0" x 10'2" 11'0" x 8'8"



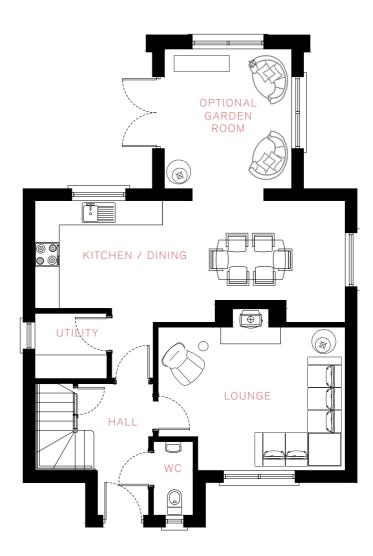
The Meadow - Three Bedroom Detached Home - 1168 SqFt - With Optional Garden Room - 1299 SqFt

PLOTS: 110, 113



PLEASE NOTE: Garden Rooms are an additional cost and subject to availability on plot. Please refer to your selling agent and site map.

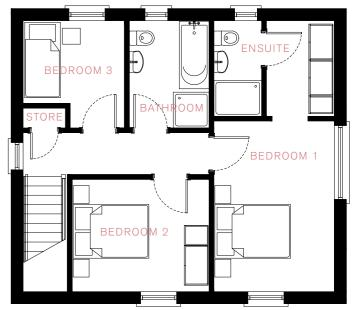
* All dimensions are based on the maximum room width and length.



Ground Floor

Lounge Kitchen/Dining Optional Garden Room Utility	15'5" x 11'10" 25'7" x 14'8" 11'6" x 10'6" —	4.71 x 3.61m 7.80 x 4.48m 3.50 x 3.19m —	Bedroom 1 Ensuite Dressing Area Bedroom 2 Bedroom 3	14'1" x 9'11" 11'3" x 9'3" 8'10" x 8'4"	4.28 x 3.02m 3.44 x 2.81m 2.69 x 2.54m
Utility WC	_	_	Bedroom 3 Bathroom	8'10" x 8'4" —	2.69 x 2.54m —







The Hemlock - Three Bedroom Detached Home - 1168 SqFt - With Optional Garden Room - 1299 SqFt

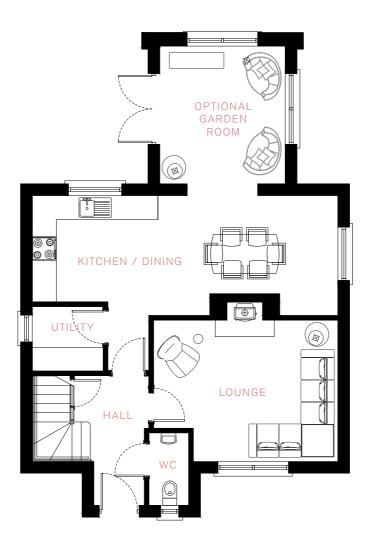
PLOTS: 111



PLEASE NOTE: Garden Rooms are an additional cost and subject to availability on plot.

Please refer to your selling agent and site map.

* All dimensions are based on the maximum room width and length.



Ground Floor

Kitchen/Dining25'7" x 14'8"7.80 x 4.48mEnsuite DressingOptional Garden Room11'6" x 10'6"3.50 x 3.19mBedroomUtilityBedroomWCBathroom	n 2 11'3" x 9'3" 3.44 x 2.81m n 3 8'10" x 8'4" 2.69 x 2.54m
--	--





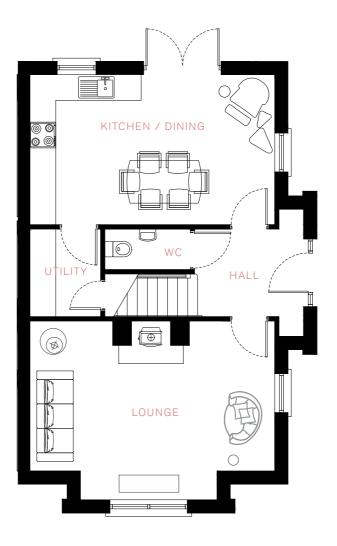
• The Hudson

- Three Bedroom Semi-Detached Home - 1183 SqFt

PLOTS: 141



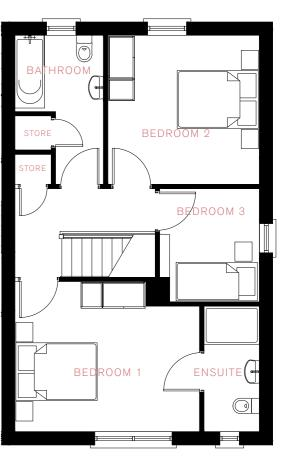
* All dimensions are based on the maximum room width and length.



Ground Floor

Lounge Kitchen/Dining	18'8" x 13'8" 18'8" x 11'5"	5.70 x 4.16m 5.70 x 3.49m	Bedroom 1 Ensuite	14'1" x 11'5" —	4.28 x 3.49m —
Utility	_	_	Bedroom 2	11'7" x 11'4"	3.52 x 3.46m
WC	_	_	Bedroom 3	8'8" x 7'7"	2.63 x 2.31m
			Bathroom	_	_





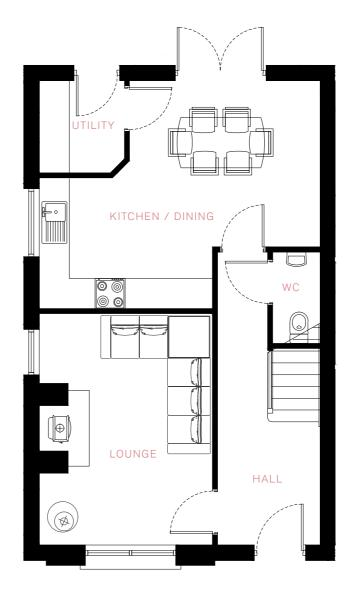


• The Westchester - Three Bedroom Semi-Detached Home - 1115 SqFt

PLOTS: 142



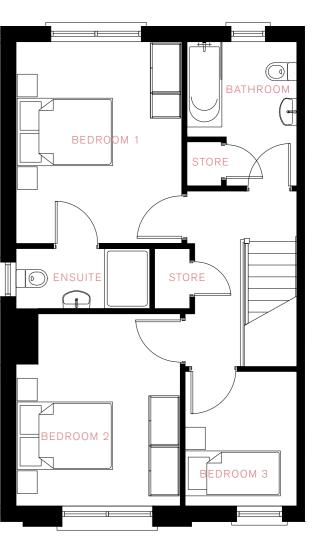
* All dimensions are based on the maximum room width and length.



Ground Floor

Lounge	15'1" x 11'3"	4.60 x 3.43m
Kitchen/Dining	18'4" x 14'11"	5.59 x 4.55m
Utility	_	_
WC	_	_





Bedroom 1 Ensuite	13'2" x 10'10" —	4.01 x 3.31m —
Bedroom 2	12'6" x 10'9"	3.82 x 3.28m
Bedroom 3	8'9" x 7'3"	2.66 x 2.20m
Bathroom	_	_



- Three Bedroom Semi-Detached Home - 1115 SqFt

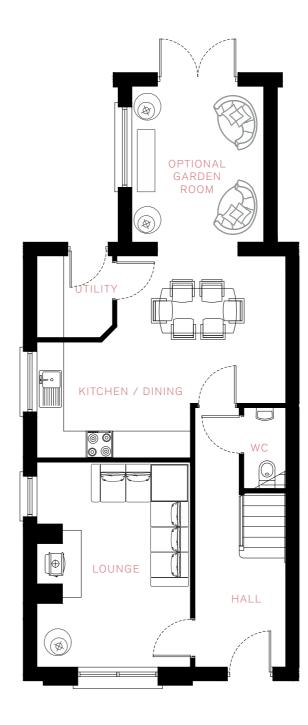
- With Optional Garden Room - 1237 SqFt

PLOTS: 2, 3, 116, 117, 118, 119, 120, 121, 130, 131, 132, 133, 134, 135, 136, 137, 143, 144



PLEASE NOTE: Garden Rooms are an additional cost and subject to availability on plot. Please refer to your selling agent and site map.

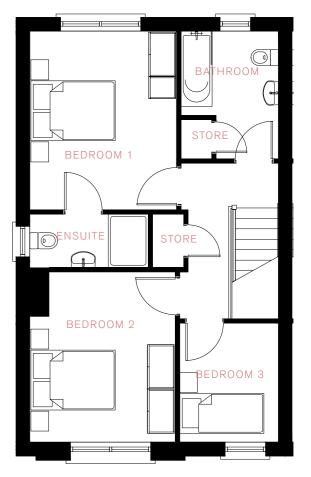
* All dimensions are based on the maximum room width and length.



Ground Floor

Lounge	15'1" x 11'3"	4.60 x 3.43m
Kitchen/Dining	18'4" x 14'11"	5.59 x 4.55m
Optional Garden Room	11'6" × 9'9"	3.50 x 2.96m
Utility	_	_
WC	_	_





Bedroom 1 Ensuite	13'2" x 10'10" —	4.01 x 3.31m —
Bedroom 2	12'6" x 10'9"	3.82 x 3.28m
Bedroom 3	8'9" x 7'3"	2.66 x 2.20m
Bathroom	_	_



The Delaware - Three Bedroom Semi-Detached Home - 913 SqFt

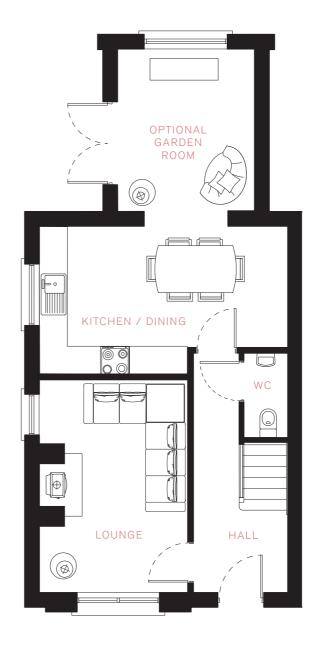
- With Optional Garden Room - 1035 SqFt

PLOTS: 29, 30



PLEASE NOTE: Garden Rooms are an additional cost and subject to availability on plot. Please refer to your selling agent and site map.

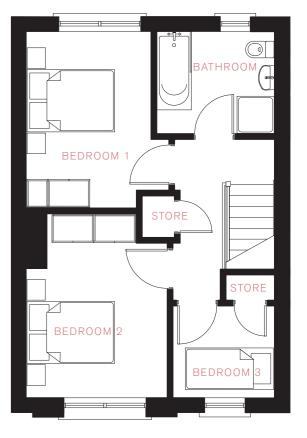
* All dimensions are based on the maximum room width and length.



Ground Floor

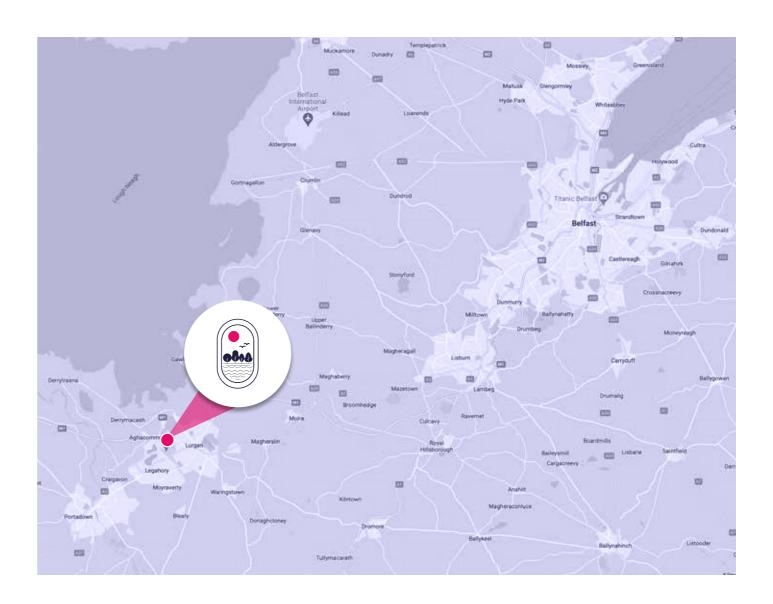
Lounge	15'1" x 10'6"	4.60 x 3.20m
Kitchen/Dining	17'7" x 10'6"	5.35 x 3.20m
Optional Garden Room	11'6" × 9'9"	3.50 x 2.96m
WC	-	_





Bedroom 1	12'6" × 10'1"	3.82 x 3.08m
Bedroom 2	13'1" × 10'0"	3.98 x 3.05m
Bedroom 3	7'3" x 6'6"	2.20 x 1.99m
Bathroom	_	_





LOCATION

Ballynamoney View gives you a beautiful, stylish and contemporary home in a desirable area. With easy access to the nearby hubs of Lurgan, Portadown and Moira, Ballynamoney View also offers easy access to the motorway and other major commuter routes to Belfast and surrounding counties.

SALES AGENTS

For the latest information on availability and future developments at **Ballynamoney View** please contact our sales agents on the details below. Visit our website: Hilmarkhomes.com



028 3839 9911 www.hannath.com





028 3834 8383 www.kinghamproperty.com



X KINGHAM 20028-3834-8383 www.kinghamproperty.com



The details enclosed do not constitute any part of an offer or contract. None of the statements contained in this sales brochure is to be relied on as statements or representations fact, and any intending purchaser must satisfy themselves by inspection or otherwise as their concretess. Neither the vendor, selling agent, nor any person employed in the companies has any authority to make or give any representation or warranty whatsoever in relation to this property. All dimensions are approximate and graphic lifetations are for reference purposes only and may be subject to change. All photographs of Hilmark Homes properties used in this publication are from a range of Hilmark Homes Developments and are for illustration purposes only.









