# BALLYVEIGH

Off Stiles Way, Ballygore Road
Antrim
BT41 2GW

PHASE FOUR


HAGAN



www.haganhomes.co.uk

# At Hagan Homes we are not developers;

## We are home builders.



With over 30 years experience Hagan Homes prides itself on offering affordable, quality, stylish homes, so go ahead and make your new home a Hagan Home.

# Step by Step Guide

Download our **Step by Step** guide to buying a Hagan Home from our website. **www.haganhomes.co.uk** 



# Convenient living with everything on your doorstep

Just a short stroll away from the nearest convenience store, pharmacy and post office.

An unbeatable location for easy access to primary and secondary schools.

Located within three miles of The Junction shopping complex and Omniplex Cinema. Conveniently located within close proximity of Antrim Area Hospital.

A two-minute walk to the nearest bus stop and less than three miles to Antrim Train Station and Antrim Park and Ride services.

Excellent links to the M2 with connections to Belfast City Centre, Coleraine and beyond.

Less than two miles away from stunning, open green spaces.





# By Car...

Randalstown	8miles
Ballymena	12 miles
Glengormley	12 miles
Belfast	18 miles
Lisburn	18 miles
Magherafelt	20 miles
Moira	20 miles
Carrickfergus	21 miles
Larne	22 miles
Ballymoney	32 miles
Coleraine	39 miles
Portstewart	44  miles
Portrush	44  miles
Ballycastle	40miles
Antrim Area Hospital	2miles
Belfast International Airport	5.5 miles
George Best City Airport	20 miles

# By Foot...

Sixmile Integrated Primary School	8 mins
Clear Pharmacy	14 mins
Spar	16 mins
Parkhall Post Office	16 mins
Parkhall Primary School	16 mins
St. Joseph's Primary School	19 mins
Greystone Primary School	20 mins
Parkhall Integrated College	25 mins
Ballycraigy Primary School	31 mins
Antrim Bus & Rail Centre	33 mins
Tesco Extra	36 mins
Antrim Library	36 mins
St. Comgall's Primary School	38 mins











# A place to call your own

Presenting a collection of beautiful, modern homes, the unique development of Ballyveigh showcases the very definition of comfortable and convenient living. Ideal for young couples and first-time buyers, Ballyveigh provides the perfect opportunity to settle down in a tight-knit community, with every amenity a homeowner could possibly need located right on the doorstep.


Situated just a stone's throw away from some of Northern Ireland's most breathtaking scenery, this unparalleled location provides easy access to a multitude of open, green spaces. Whether it's exploring the picturesque shores of stunning Lough Neagh, admiring the beauty of Antrim's Clotworthy House or strolling through its historic Castle Gardens, this area provides a paradise for those who love the great outdoors.

From leading primary and secondary schools, excellent restaurants and chic cafés, to local boutiques, convenience stores and outstanding sports and entertainment facilities, the accessible area surrounding Ballyveigh truly has it all. What's more, with The Junction shopping facilities located in close proximity, homeowners can experience the very best of retail therapy.

Thanks to excellent rail and road links, and convenient access to the M2 motorway, commuting has never been easier. It goes without saying that homeowners would be hard-pushed to find a location better than this one.









# Making your new house a home

Careful attention to detail has been given in every element of design and construction at Ballveigh, giving these homes a distinct charm.


Hagan Homes is renowned for its heritage of craftsmanship and reputation for carefully applying the best of modern building technology to every development. The result is a place that is rich in detail, with homes that are stylish, efficient and comfortable.

### Internal





- New Ember PS Smart Heating Control System - Control your heating system anywhere, anytime from the palm of your hand
- x1 USB double socket in kitchen and all bedrooms
- Extensive electrical specification to include pre-wire for BT and Sky+ and with Ultrafast broadband speeds of up to 1000 Mps available





Images used are taken from previous Hagan show homes.

### Kitchen

- A choice of quality kitchen doors, worktop colours & handles
- Contemporary underlighting to kitchen units
- Floor level mood lighting
- Appliances to include electric oven, hob and stainless steel extractor hood



# Making your new house a home

### Bathroom & Ensuite



- Contemporary white sanitary ware
- Thermostatically controlled showers
- Ceramic floor and partial wall tiling fitted from a superior range
- Ensuite with electric shower (Where applicable)





### External

- External lighting to front and rear doors (where applicable)
- Extensive trees and landscaping across entire development
- All communal areas and amenity areas are to be maintained by management company

# The finer details

Hagan Homes is renowned for its heritage of craftsmanship and reputation for carefully applying the best of modern building technology to every development. The result is a place that is rich in detail, with homes that are stylish, efficient and comfortable.

### **GENERAL FEATURES**

- Gas high efficiency boiler with thermostatically controlled radiators
- Internal doors:
   Prefinished oak flush doors with chrome handles
- Extensive electrical specification to include pre-wire for BT and Sky+ and with Ultrafast broadband speeds of up to 1000 Mps available
- Internal walls, ceilings and woodwork painted in neutral colours
- Entrance hall, kitchen and dining areas to have tiled floor
- Apartment living areas to have tiled floor
- Carpets to lounge and bedrooms
- New Ember PS Smart Heating Control System -Control your heating system anywhere, anytime from the palm of your hand, with this wifi ready RF thermostat (electronic sensors that communicate by radio signals to the the boiler to provide the ideal room temperature) and it's free app, making it possible to add multiple users, boost, change schedules activate holiday mode and more
- Ethernet port in smaller bedroom
- x1 USB double socket in kitchen and all bedrooms
- Mains supply smoke, heat and carbon monoxide detectors
- uPVC windows
- 2 year defects liability period by Hagan Homes
- 10 year NHBC structural warranty

### **KITCHEN**

- A choice of quality kitchen doors, worktop colours and handles
- Contemporary underlighting to kitchen units
- Floor level mood lighting
- Ceramic floor and partial wall tiling from superior range
- Appliances to include electric oven, hob and stainless steel extractor hood
- Integrated fridge / freezer and washing machine, apartments will have integrated washer / dryer

### **BATHROOM, ENSUITE & WC**

- Contemporary ware
- Thermostatically controlled bath / shower mixer and screen
- Soft close toilet seat and cover
- Clicker waste system in wash hand basin
- Ensuite with electric shower (where applicable)
- Chrome heated towel rail
- Ceramic floor and partial wall tiling fitted from a superior range

### **EXTERNAL FEATURES**

- External lighting to front and rear door
- Outside water tap (houses only)
- All front and back gardens to be grassed
- Bitmac parking areas
- Extensive landscaping across entire development
- All communal areas and amenity areas are to be maintained by a management company, management fee to be confirmed

### **APARTMENT FEATURES**


- Sites 10 13 &
   18 21 will have
   communal entrance
   hallway with audio
   intercom communication
   via the keypad at the
   main communal door
- All other apartments will have individual entrance doors
- Keypad & fob entry to communal entrance doors
- Electric gates to secure communal carparking serving sites 8 - 29



# $Bally veigh\ strikes\ the\ perfect\ balance$ between convenience and comfort













### Ground Floor Apartments 5 & 9

**ENTRANCE HALL** 

LIVING / KITCHEN / DINING 25'7" x 11'1" max

**MASTER BEDROOM** 10'6" × 10'3"

**ENSUITE** 5'11" × 5'3"

**BEDROOM 2** 10'9" x 9'4" max

**BATHROOM** 10'6" x 6'5" max

First Floor Apartments 4 & 8

**ENTRANCE HALL** 

LIVING / KITCHEN / DINING 25'7" x 11'1" max

**MASTER BEDROOM** 10'6" × 10'3"

**ENSUITE** 5'11" × 5'3"

**BEDROOM 2** 10'9" x 9'11" max

**BATHROOM** 10'6" x 6'5" max

# The Allen

2 Bedroom Apartments

Total Floor Area - Ground Floor - 613 sq.ft approx.

Total Floor Area - First Floor - 678 sq.ft approx.

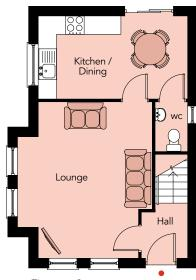




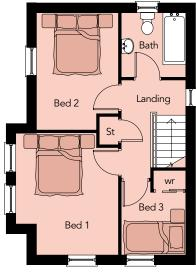


# The Folly

3 Bedroom Detached Total Floor Area - 874 sqft approx.







First Floor

### Ground Floor

**ENTRANCE HALL** 

LOUNGE 16'9" x 14'5" max

**KITCHEN / DINING** 16'0" × 8'10"

**WC** 5'3" × 3'5"

First Floor

BEDROOM 1

13'1" x10'11" max

**BEDROOM 2** 

12'6" x 8'9" max

BEDROOM 3

7′10″ x 6′11″ max

**BATHROOM** 6′11" x 6′11"



# The Hope (Brick)

3 Bedroom Semi-Detached Total Floor Area - 816 sq.ft approx.

### Ground Floor

ENTRANCE HALL

LOUNGE

18'11" x 11'7" max

**KITCHEN / DINING** 15'5" x 8'10"

WC

5′3″ x 3′5″

### First Floor

BEDROOM 1

13′0″ x 8′2″ max

BEDROOM 2

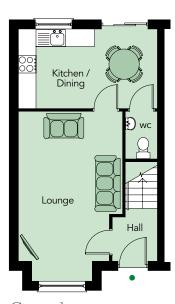
12′8″ x 8′2″ max

BEDROOM 3

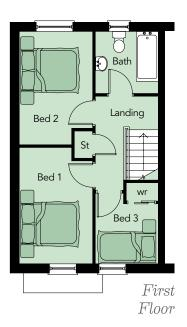
7′10″ x 6′11″ max

**BATHROOM** 

6′11″ x 6′11″



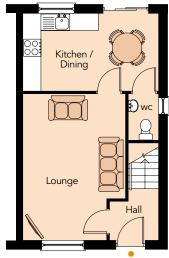
Ground Floor



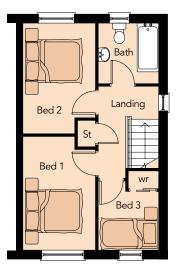


# The Niblock

3 Bedroom Semi-Detached Total Floor Area - 800 sq.ft approx.



Ground Floor



First Floor

### Ground Floor

ENTRANCE HALL LOUNGE

16'9" x 11'7" max

**KITCHEN / DINING** 15'5" × 8'10"

**WC** 5'3" x 3'5"

### First Floor

BEDROOM 1

13′0″ x 8′2″ max

**BEDROOM 2** 12'8" x 8'2" max

BEDROOM 3

7′10″ x 6′11″ max

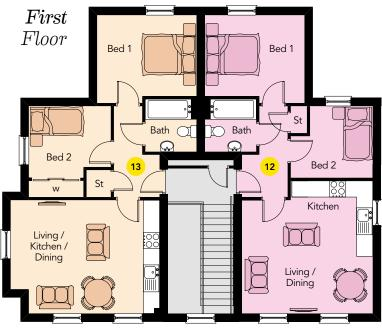
BATHROOM

6′11″ x 6′11″

# The Ormiston

### 2 Bedroom Apartments





Apartment 13

Apartment 12



### Apartment 10

### Ground Floor

### ENTRANCE HALL LIVING / KITCHEN /

 DINING max
 16'2" x 15'11"

 BED 1 max
 12'1" x 10'8"

 BED 2 max
 10'0" x 8'9"

 BATHROOM
 6'5" x 6'3"

Total Floor Area: 560 sqft approx.

### Apartment 11

### Ground Floor

### ENTRANCE HALL LIVING / KITCHEN /

 DINING max
 18'1" x 13'9"

 BED 1 max
 12'1" x 10'8"

 BED 2 max
 10'0" x 8'9"

 BATHROOM
 6'5" x 6'3"

Total Floor Area: 584 sq.ft approx.

### Apartment 12

### First Floor

### ENTRANCE HALL LIVING / KITCHEN /

 DINING max
 16'2" x 15'11"

 BED 1 max
 12'1" x 10'8"

 BED 2 max
 10'0" x 8'9"

 BATHROOM
 6'5" x 6'3"

Total Floor Area: 560 sqft approx.

### Apartment 13

### First Floor

### ENTRANCE HALL LIVING / KITCHEN /

DINING max 18'1" x 13'9"

BED 1 max 12'1" x 10'8"

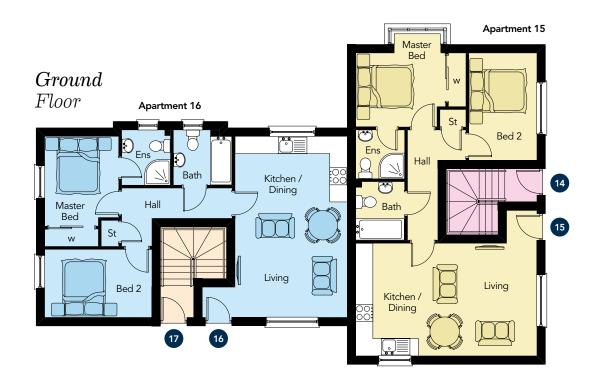
BED 2 max 10'0" x 8'9"

BATHROOM 6'5" x 6'3"

Total Floor Area: 584 sq.ft approx.

# The Rivington

2 Bedroom Apartments







### Apartment 14

First Floor

ENTRANCE HALL
LIVING / KITCHEN /
DINING 20'10" x 13'7"

 MASTER BED
 12'8" x 8'6"

 ENSUITE
 5'7" x 5'7"

 BED 2
 8'6" x 7'10"

**BATHROOM** max 10'1" x 8'2"

Total Floor Area: 737 sq.ft approx.

### Apartment 15

Ground Floor

ENTRANCE HALL

LIVING / KITCHEN /
DINING max 20'10" x 16'8"

MASTER BED max 10'3" x 8'6"

ENSUITE 5'7" x 5'7"

BED 2 12'4" x 7'10"

BATHROOM 6'9" x 5'7"

Total Floor Area: 639 sq.ft approx.

### Apartment 16

Ground Floor

ENTRANCE HALL
LIVING / KITCHEN /
DINING max 20'10" x 16'8"

MASTER BED max 10'3" x 8'6"
ENSUITE 6'4" x 5'7"
BED 2 12'4" x 7'10"

BATHROOM max 6'9" x 6'4"

Total Floor Area: 635 sq.ft approx.

### Apartment 17

First Floor

ENTRANCE HALL LIVING / KITCHEN / DINING 20'10

 DINING
 20'10" x 13'6"

 MASTER BED
 12'8" x 8'6"

 ENSUITE
 6'4" x 5'7"

 BED 2
 8'6" x 7'10"

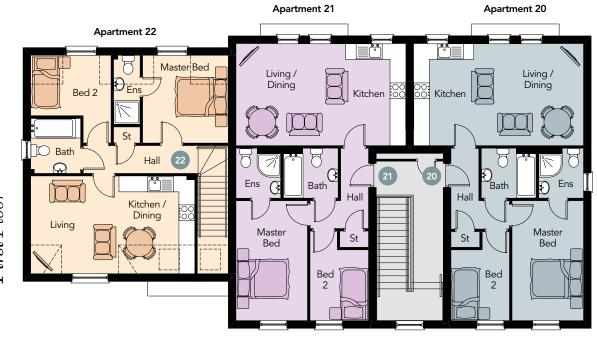
**BATHROOM** max 10'9" x 8'2"

Total Floor Area: 745 sq.ft approx.

# The Sowerby

2 Bedroom Apartments





 $First\ Floor$ 



### Apartment 18

### Ground Floor

ENTRANCE HALL LIVING / KITCHEN /

 DINING max
 21'4" x 14'3"

 MASTER BED
 15'1" x 8'11"

 ENSUITE
 6'3" x 5'7"

 BED 2 max
 11'2" x 7'4"

 BATHROOM
 6'10" x 6'3"

Total Floor Area: 652 sq.ft approx.

### Apartment 19

### Ground Floor

ENTRANCE HALL LIVING / KITCHEN /

 DINING max
 21'4" x 14'3"

 MASTER BED
 15'1" x 8'11"

 ENSUITE
 6'3" x 5'7"

 BED 2 max
 11'2" x 7'4"

 BATHROOM
 6'10" x 6'3"

Total Floor Area: 652 sq.ft approx.

### Apartment 20

### First Floor

ENTRANCE HALL LIVING / KITCHEN /

 DINING
 21'4" × 12'10"

 MASTER BED
 15'1" × 8'11"

 ENSUITE
 6'3" × 5'7"

**BED 2** max 11′2″ x 7′4″ **BATHROOM** 6′10″ x 6′3″

Total Floor Area: 639 sq.ft approx.

### Apartment 21

### First Floor

ENTRANCE HALL

LIVING / KITCHEN /

 DINING
 21'4" x 12'10"

 MASTER BED
 15'1" x 8'11"

 ENSUITE
 6'3" x 5'7"

 BED 2 max
 11'2" x 7'4"

 BATHROOM
 6'10" x 6'3"

Total Floor Area: 639 sq.ft approx.

### Apartment 22

### First Floor

BATHROOM

ENTRANCE HALL

 LIVING / KITCHEN /

 DINING
 20'7" x 12'3"

 MASTER BED
 11'0" x 10'9"

 ENSUITE
 8'8" x 3'3"

 BED 2 max
 11'0" x 10'1"

Total Floor Area: 698 sq.ft approx.

6′11" x 6′3"

### Apartment 23

### Ground Floor

**ENTRANCE HALL** 

LIVING / KITCHEN /

 DINING
 20'1" x 12'3"

 MASTER BED max
 11'0" x 10'9"

 ENSUITE
 8'8" x 3'3"

 BED 2 max
 11'0" x 10'1"

 BATHROOM
 6'11" x 6'3"

Total Floor Area: 598 sq.ft approx.

# The Thackeray

2 Bedroom Apartments





First Floor



### Apartment 24

### Ground Floor

ENTRANCE HALL LIVING / KITCHEN /

 DINING
 19'8" x 12'3"

 MASTER BED max
 13'2" x 10'2"

 ENSUITE
 8'8" x 3'3"

 BED 2 max
 11'0" x 10'3"

 BATHROOM
 6'11" x 6'3"

Total Floor Area: 600 sqft approx.

### Apartment 25

### First Floor

ENTRANCE HALL LIVING / KITCHEN /

 DINING
 20'3" x 12'3"

 MASTER BED
 11'0" x 10'2"

 ENSUITE
 8'8" x 3'3"

 BED 2 max
 11'0" x 10'3"

 BATHROOM
 6'11" x 6'3"

Total Floor Area: 688 sqft approx.

### Apartment 26

### First Floor

ENTRANCE HALL

LIVING / KITCHEN /

 DINING
 20'3" x 12'3"

 MASTER BED
 11'0" x 10'2"

 ENSUITE
 8'8" x 3'3"

 BED 2 max
 11'0" x 10'3"

 BATHROOM
 6'11" x 6'3"

Total Floor Area: 688 sq.ft approx.

### Apartment 27

### Ground Floor

ENTRANCE HALL

 LIVING / KITCHEN /

 DINING
 19'8" x 12'3"

 MASTER BED max
 13'2" x 10'2"

 ENSUITE
 8'8" x 3'3"

 BED 2 max
 11'0" x 10'3"

 BATHROOM
 6'11" x 6'3"

Total Floor Area: 600 sq.ft approx.

### Apartment 28

### First Floor

ENTRANCE HALL LIVING / KITCHEN /

 DINING
 20'10" x 13'7"

 MASTER BED
 12'8" x 8'6"

 ENSUITE
 5'7" x 5'7"

 BED 2
 8'6" x 7'10"

 BATHROOM max
 10'1" x 8'2"

Total Floor Area: 727 sq.ft approx.

### Apartment 29

### Ground Floor

**ENTRANCE HALL** 

LIVING / KITCHEN /

 DINING max
 20'10" x 16'8"

 MASTER BED max
 10'3" x 8'6"

 ENSUITE
 5'7" x 5'7"

 BED 2
 12'4" x 7'10"

 BATHROOM
 6'9" x 5'7"

Total Floor Area: 639 sq.ft approx.

# Current Developments



ASHDENE WOOD

Dundonald BT16 1XS



MEDWAY Belfast BT4 1GA



BYRON HALT Holywood BT18 9JQ



MULBERRY Coleraine BT52 2FA



ENLER VILLAGE Comber BT23 5ZP



FOXLEIGH MEADOW Ballymoney BT53 6FE



EBRINGTON HALL Belfast BT4 3HX

HAGANTO CREATING HOMES

SINCE 1988

Multi Award Winning Home Builders PropertyPal Awards Community (CSR) Award Winner 2022

Development Company of the Year Award Winner 2022

Best Property Marketing Campaign of Year Award Winner 2022

AIB Business Eye Community (CSR) Award Winner 2022 & 2021 FSB Small Business Community Award Winner 2020

**Business Eye** Business Awards 2018 Highly Commended

Belfast Telegraph Property Marketing Award 2022 & 2018

Residential
Development
of the Year Highly Commended

CEF - Private Housing Development Award Winner 2008, 2012, 2014 & 2015

**Daily Telegraph** What House? Award Winner

Sunday Express National House Builder Award

**Daily Express**British National House
Builder Award









In compliance with Consumer Protection from Unfair Trading and Business Protection from Misleading Marketing Regulations, please note that any visual or pictorial representations as featured in this brochure such as 3D computer generated images are purely intended as a guide for illustrative, concept purposes only and often may be subject to change. Any floor plans and site layouts used are not to scale and all dimensions are approximate and subject to change. Also note the brochure does not feature exact location or presence of specific or detailed items such as street lighting, sub stations or full finishes etc.

All specific details to your chosen plot or immediate boundaries etc. should be checked with the agent, developer, or your legal advisor prior to purchase.

Copyright notice: All rights reserved. The contents of this brochure may not be reproduced, copied, redistributed, or otherwise made available in whole or part without the prior written consent from the developer.



319 Antrim Road, Newtownabbey Telephone 028 90 832 832 www.colingrahamresidential.com



12 Church Street, Antrim BT41 4BA Telephone 028 94 466 777 www.country-estates.com





