BASHFORD PARK

OFF MARSHALLSTOWN ROAD Carrickfergus

CARRICKFERGUS -SITUATED ON THE SHORES OF BELFAST LOUGH.

ONE OF THE OLDEST TOWNS IN NORTHERN IRELAND.



BASHFORD PARK

Whilst entering this outstanding new development, picture the breath-taking views across Belfast Lough with a glimpse of Scrabo Tower in the distance on a clear day. For residents of Bashford Park, this stunning scenery can be observed every day.




Located just a short distance from Northern Ireland's thriving capital, Bashford Park is ideal for homeowners wishing to settle down in an outer city area, whilst still benefiting from all that Belfast has to offer.


As a result of exceptional road links, this not only offers residents of Bashford Park a picturesque daily commute, but also provides accessibility and convenience, unparalleled to any other outer city location.

What's more, the Carrickfergus area also benefits from an excellent express train service which ensures that residents of Bashford Park can arrive in Belfast in as little as fifteen minutes.











STUNNING HOMES SITUATED IN AN AREA STEEPED IN HISTORY, CULTURE AND BEAUTY.

Bashford Park is situated just a short distance from a wide selection of amenities. With Tesco Extra, Sainsburys, Lidl and the recently opened Marks and Spencer located just a short drive away, homeowners are spoilt for choice when it comes to nearby convivence stores. What's more, with the nearby Marina Highway providing easy access to the local area, there is certainly no shortage of things to see and do. Whether it's admiring the colourful array of boats at the close-by Marina, enjoying an exceptional meal at one of the many local eateries, or spending a relaxing evening at Carrickfergus' new and improved cinema, Bashford Park allows homeowners to experience it all.

For those who love the great outdoors, Bashford Park is located just a short drive away from a multitude of open green spaces. Whether it's exploring the dramatic Gobbins coastal walk, the treelined paths at Woodburn Forest, strolling through the beautiful Loughshore Park, situated in the nearby Jordanstown area, or enjoying a round of golf on the lush fairways of Carrickfergus Golf Club, homeowners are guaranteed to benefit from the ideal location of this exciting new development.



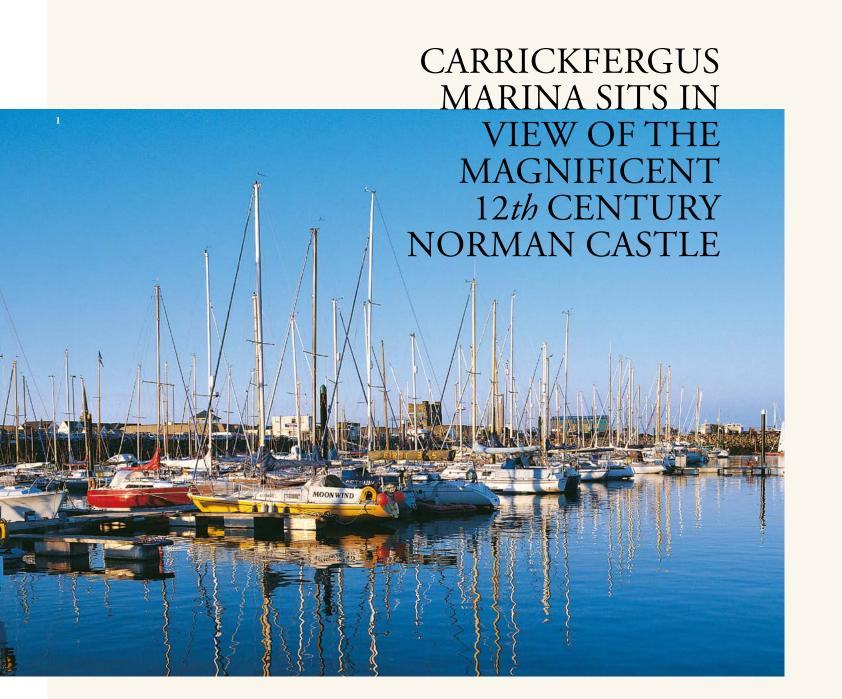






The Whitehead Railway museum is the tip of the iceberg when it comes to filling rainy afternoons with family-orientated activities, providing exciting steam train rides each weekend. Also located in close proximity, the Ampitheatre Wellness Centre offers a range of activities tailored to suit each member of the family. The renowned Carrickfergus Castle is also an excellent choice when it comes to fun-filled family days out.

- 1_ Carrickfergus Marina 2_ Antrim Street,
- 2_ Antrim Street, Carrickfergus
- 3_ 1842 Alderman Giles Almshouses and New Methodist Church
- 4_ Shaftesbury Park, Carrickfergus 5_ Amphitheatre
- 5_ Amphitheatre Wellness Centre
- 6_ Castello Italia, Carrickfergus 7_ Marine Gardens, Carrickfergus







- Carrickfergus Marina
 Market Place, Carrickfergus
 Carrickfergus town view from Carrickfergus Castle
 Fireworks at Carrickfergus Castle
 Carrickfergus Golf Club
 Carrickfergus Civic Centre & Museum











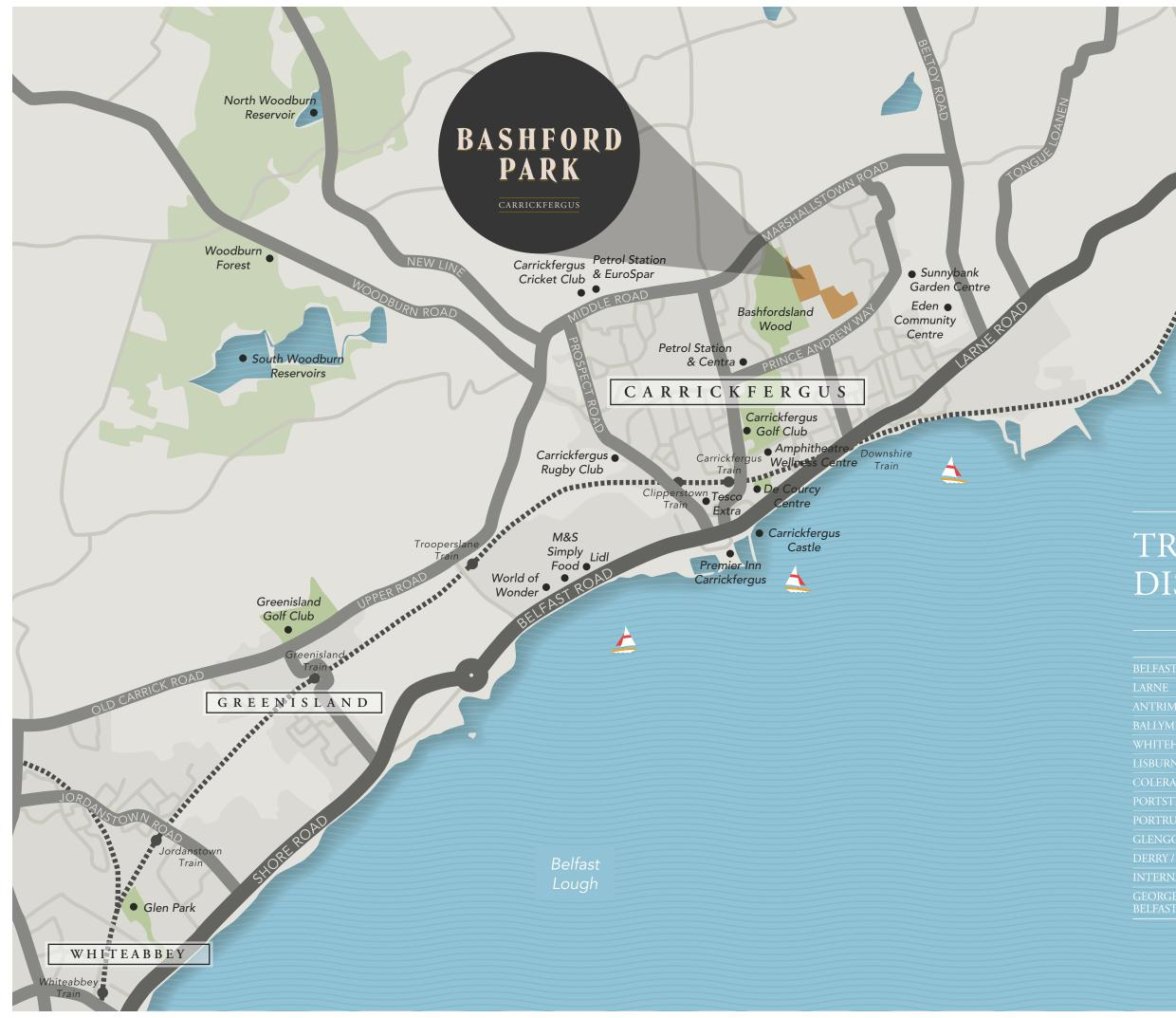
HOMES DESIGNED WITH BEAUTIFUL INTERIORS AND STRIKING EXTERIORS.

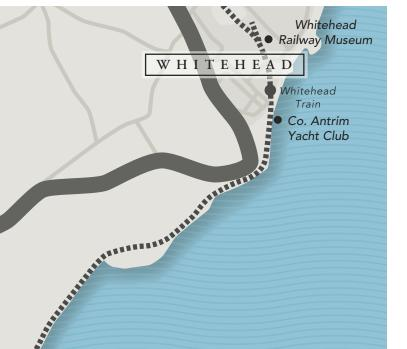
Offering a range of beautifully designed detached and semi-detached homes, Bashford Park provides convenience and accessibility, all the while keeping comfort and style in mind.

These architecturally designed spacious three and four bedroom homes are characterised by modern interiors which have been finished to the highest standard for easy maintenance and practical living. It's easy to see why Bashford Park is ideal for families wishing to settle down in a forever home.

Featuring high quality fixtures and fittings throughout, homeowners are guaranteed nothing other than sustainable, energy efficient and modern living. With striking exteriors, these properties promise their residents an attractive home both inside and out.







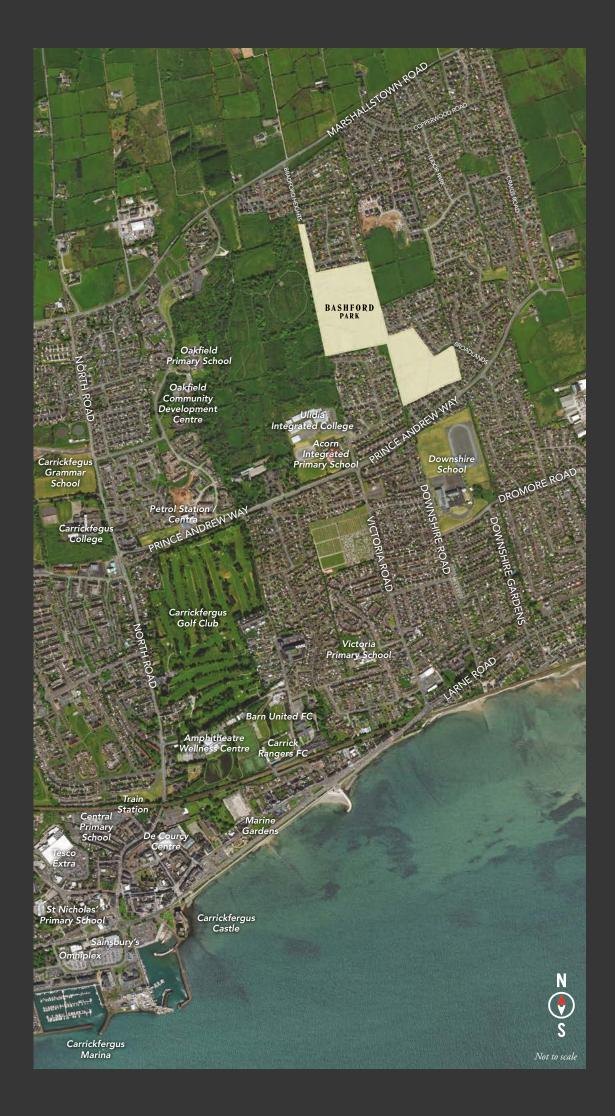
TRAVELLING DISTANCES

	DISTANCE FROM BASHFORD PARK
BELFAST	13 miles
LARNE	11 miles
ANTRIM	22.5 miles
BALLYMENA	
WHITEHEAD	
LISBURN	
COLERAINE	53 miles
PORTSTEWART	58 miles
PORTRUSH	57.5 miles
GLENGORMLEY	10 miles
DERRY / LONDONDERRY	74 miles
INTERNATIONAL AIRPOR	RT 23 miles
GEORGE BEST	
BELFAST CITY AIRPORT	15 miles

TRAVEL TIME BY CAR

23 minutes 23 minutes 34 minutes 41 minutes 12 minutes 33 minutes 68 minutes 74 minutes 74 minutes 90 minutes 37 minutes

25 minutes



These particulars do not constitute any part of an offer or contract. None of the statements contained in these particulars are to be relied on as statements or representations of fact and intending purchasers must satisfy themselves by inspection or otherwise as to the correctness of each of the statements contained in these particulars. All measurements of area are quoted as Net Sales Area which is really interval in according to the CC or the CM terration of the time to the terration of the statements of area are quoted as Net Sales Area which iculars. All measurements of area are quoted as Net Sale nce with the RICS Code of Measuring Practice (6th Editio Configures of kitchens, bathrooms and wardrobes may be subject to alteration from those illustrated without prior notification. Purchasers should satisfy themselves as to the current specification at the time of booking

The Vendor does not make or give, and neither the Selling Agent, In evendor does not make or give, and neither the Selling Agent, nor any person in their employment, has any authority to make or give any representation or warranty whatever in relation to any property. Computer visuals and internal photographs are for illustration only. Plans are not to scale and all dimensions shown are approximate E. & O. E.

A Breathtaking Place to Call Home

SALES Representation



10 High Street, Carrickfergus BT38 7AF

Telephone: 028 9335 1727

Email: carrickfergus@reedsrains.co.uk www.reedsrains.co.uk



