

LISBURN ROAD BRANCH

601 Lisburn Road, Belfast, BT9 7GS

028 9066 1929

lisburnroad@ulsterpropertysales.co.uk

NETWORK STRENGTH - LOCAL KNOWLEDGE




16a Myrtlefield Park, Belfast, BT9 6NE

Price Guide £650,000

We are pleased to offer for sale this immaculate semi-detached home located in a popular tree lined park just moments from the Lisburn Road. The spacious accommodation, over three floors, extends to approx. 2220 square feet and is adaptable to suit needs as required. On the ground floor there is an inviting reception hall with custom made dog home under stairs, W.C & cloakroom. The front lounge has a feature fireplace and bay window while the contemporary kitchen is open plan to spacious living / dining space. The first floor has three bedrooms, two with en-suite shower rooms, utility room and luxury family bathroom suite. On the second floor there is the master bedroom with sliding doors opening to dressing room which can also be converted into a further bedroom if desired. Outside there is an easily maintained landscaped garden with artificial grass, electric gates to spacious driveway and detached garage. With the high standard finish throughout, this fine home will appeal to a range of prospective purchasers therefore viewing is recommended.

- Beautifully Presented Three Storey Semi Detached Home Bright Lounge With Bay Window & Feature Fireplace
- Contemporary Kitchen With Wide Range Of Integrated Appliances, Open Plan To Living / Dining
- Master Bedroom With Sliding Doors To Dressing Room / Potential Bedroom Five
- · Gas Fired Central Heating / Double Glazed Windows
- Front Garden & Landscaped Garden To Rear In Artifical
- e · Bright Lounge with bay window & reature rifeplace
- Cloakroom / W.C. Bespoke Dog Bedding Under Stairs, First Floor Utility Room
- Three First Floor Bedrooms (Two With En-suite Shower Rooms)
- Sliding Electric Gate To Driveway With Side & Rear Parking, Detached Garage
- · Located On A Sought After Tree Lined Park Minutes From The Lisburn Road, Leading Schools & Transport Links



THE ACCOMMODATION COMPRISES

ON THE GROUND FLOOR

ENTRANCE

Glazed front door with side panels.

RECEPTION HALL



Porcelain tiled floor. Bespoke dog bed under stairs.

LOUNGE 16'9" x 12'0" into bay (5.11 x 3.66 into bay)



Attractive carved timber fireplace with granite hearth and inset. White oak flooring.



KITCHEN / LIVING / DINING 36'3" x 12'11" at widest points (11.07 x 3.96 at widest points)



Excellent range of high and low level white gloss units with LED strip lighting below, granite work surfaces, inset sink unit with pull spray chrome tap, wall mounted Bosch double oven, integrated dishwasher, 4 ring induction hob with feature low level extractor. Recess for American style fridge / freezer. Porcelain tiled floor. Inset log effect glass electric fire. Sliding doors to enclosed garden.





CLOAKROOM

Wall hung low flush W.C with dual flush chrome plate, vanity unit with LED light, rectangular bowl basin, bespoke colour change mirror, porcelain tiled floor.


ON THE FIRST FLOOR

BEDROOM TWO 20'2" x 11'1" into bay (6.15 x 3.4 into bay)



White oak flooring.

ENSUITE



Corner cubicle with chrome shower head & drencher, low flush W.C, vanity unit with basin and chrome tap, chrome towel radiator, wall mirror with lighting.

BEDROOM THREE 16'2" x .12'0" (4.93 x .3.66)




Mirrored sliding wardrobes.

ENSUITE

Shower cubicle with chrome shower head & drencher, low flush W.C, pedestal wash hand basin, chrome towel radiator.

BEDROOM FOUR / STUDY 11'8" x 8'9" (3.58 x 2.67)

BATHROOM



Free standing bath with chrome mixer tap, wall hung W.C, wash hand basin with chrome mixer tap, bespoke colour change wall mirror, porcelain tiled floor and part tiled walls.

UTILITY ROOM 8'11" x 6'3" (2.74 x 1.91)

High and low level units, single drainer sink unit, plumbed for washing machine and space for dryer. Porcelain tiled floor.

ON THE SECOND FLOOR

MASTER BEDROOM 14'4" x 11'8" (4.39 x 3.58)



Velux window, sliding doors to dressing room.

DRESSING ROOM / ADDITIONAL BEDROOM 14'0" x 10'0" (4.27 x 3.05)



Excellent range of built in mirrored sliding wardrobes and storage.

SHOWER ROOM



Wet room style shower cubicle with chrome thermostatic shower, wall hung low flush W.C with dual flush chrome plate, vanity unit with water circle basin and chrome tap, illuminated wall mirror above, fully tiled walls & floor.

OUTSIDE



Electric sliding gate, inset post box. Ample side and rear tarmac parking. Landscaped rear garden in artificial lawn.

DETACHED GARAGE 19'7" x 12'2" (5.97 x 3.73)



Remote controlled roller door. Light & power.

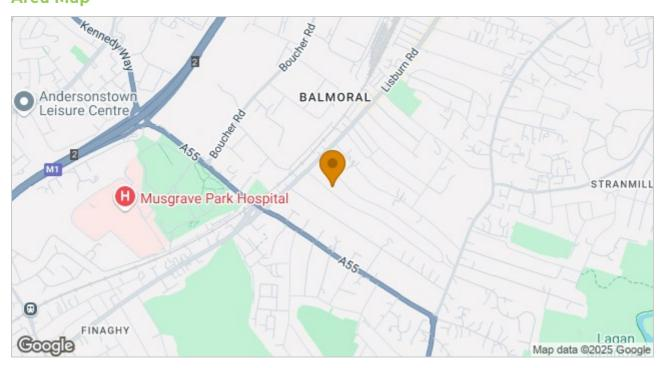
GROUND FLOOR 1ST FLOOR 2ND FLOOR







Area Map



These particulars, whilst believed to be accurate are set out as a general outline only for guidance and do not constitute any part of an offer or contract. Intending purchasers should not rely on them as statements of representation of fact, but must satisfy themselves by inspection or otherwise as to their accuracy. No person in this firms employment has the authority to make or give any representation or warranty in respect of the property.

ULSTER PROPERTY SALES.CO.UK

RENTAL DIVISION 028 9070 1000



