
# RODGERS & BROWNE

 $\frac{\text{Cultra, Holywood, BT18 0ND}}{\textit{offers around £375,000}}$ 



# The Agent's Perspective...

"This is a lovely extended detached bungalow on an easily managed level site with a convenience store, bus stop and train station all nearby. Ballymenoch Park and Seapark are also a short stroll away offering pleasant spaces for gentle exercise and fresh air.

Set back from the main road the bungalow is hidden from the road by a stone wall and enjoys an open outlook over maintained grounds to the front.

The interior is bright, well presented and set off by mature easily managed gardens. There are various areas to sit and relax which can be used to suit most tastes and needs.

Ideal for a professional couple or those wanting to take things a little easier"



# The facts you need to know...

Extended detached bungalow

3 bedrooms 3 reception rooms

Gas fired central heating

Bright well presented interior

Mature easily managed gardens - enclosed to rear

Level site and level approach

Convenient to bus stop, train station and convenience store

Attached garage

Very popular location set back from main road and overlooking maintained grounds









# The property comprises...

## **GROUND FLOOR**

uPVC double glazed front door to:

**ENTRANCE PORCH:** Tiled floor. uPVC double glazed inner door to:

**ENTRANCE HALL:** Grey ash effect laminate flooring, cloaks space with double sliding mirror doors.

**LIVING ROOM: 19' 3" x 11' 3"** (5.87m x 3.43m) Grey ash effect laminate flooring, large picture window with attractive open outlook, former fireplace (chimney capped but could be reopened). Leading to:

**DINING ROOM: 16' 9" x 8' 0"** (5.11m x 2.44m) Grey ash effect laminate flooring, uPVC double glazed door to patio and rear garden. Door to:

BRIGHT KITCHEN 15' 3" x 9' 6" (4.65m x 2.9m) Extensive range of white laminate high and low level cupboards, white roll top worktops, inset 11/2 tub single drainer stainless steel sink unit, mixer taps, vinyl flooring, tiled walls, painted tongue and groove ceiling, breakfast table, Belling under oven, four ring ceramic hob, cooker hood / extractor, Hotpoint fridge and freezer, plumbed for washing machine and space for tumble drier. uPVC double glazed door to patio and rear garden.

**SUN ROOM: 22' 0" x 12' 6"** (6.71m x 3.81m) Grey ash effect laminate flooring, Upvc double glazed semi circular windows looking into rear garden.

### **REAR HALLWAY:**

**BEDROOM (1): 12' 3" x 10' 0"** (3.73m x 3.05m) (into wardrobe recess) Grey ash effect laminate flooring

BEDROOM (2): 11' 3"  $\times$  10' 3" (3.43m  $\times$  3.12m) (rear) Grey ash effect laminate flooring,

**BEDROOM (3): 10' 6" x 8' 3"** (3.2m x 2.51m) Grey ash effect laminate flooring,

**BATHROOM:** 10' 3" x 8' 6" (3.12m x 2.59m) (max) White suite comprising; tongue and groove panelled bath, mixer taps, telephone hand shower, extractor, painted tiled walls, low flush wc., vanity unit with wash hand basin, painted tongue and groove panelled ceiling, vinyl flooring.

**REAR HALLWAY:** Shelved linen cupboard. Folding ladder access to roofspace.

### OUTSIDE

**ATTACHED GARAGE 20' 9" x 9' 9"** (6.32m x 2.97m) Up and over door, light and power, Gas fired central heating boiler.

Brick pavor driveway and parking space for several cars. Wrought iron entrance gates.

Mature easily managed gardens to front and enclosed to rear in lawns, flower beds, borders, hedges and fencing. Hexagonal flagged patio. Automatic floodlight, Water tap.

*Location*: Turn into Whinney Hill then first right and first right again

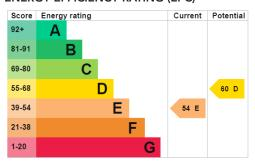
# Additional information

In accordance with the European Performance of Buildings Directive, all property being marketed For Sale or To Rent must have an Energy Performance Certificate (EPC). The rating establishes the efficiency of a property and what steps could be undertaken to improve its performance in an effort to reduce energy consumption and associated carbon dioxide emissions. There is no 'pass' or 'fail' level.

An EPC currently has a 'life' of 10 years and becomes part of the documents associated with that property. It can be transferred on completion of sale to the new owner(s) and would normally only be superseded by a new assessment after energy saving improvements have been carried out.

A copy of the EPC and Recommendation Report must be available to any interested party. The full Report can be viewed via our web site rodgersandbrowne.co.uk.

### **ENERGY EFFICIENCY RATING (EPC)**



#### FINANCIAL ADVICE

Make sure you obtain Independent Financial advice when considering purchasing any property. RODGERS & BROWNE can arrange a consultation with an IFA who will provide you with a range of mortgage products available to suit your specific needs and circumstances. This can only be done with an IFA who has access to 'whole of market' products. Just ask any of the RODGERS & BROWNE team and we will arrange an appointment for you in our office or at your home.

TENURE: Leasehold

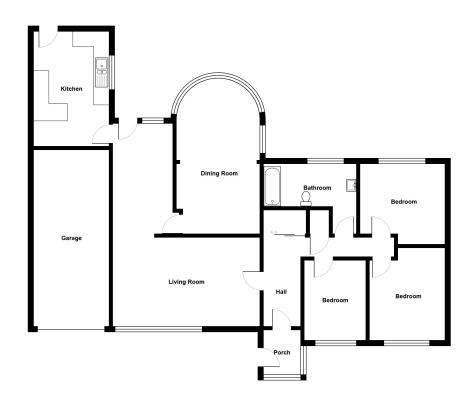
#### RATES

The Regional rate pays for such services as: education, housing, health, roads, emergency services water and sewerage. The District rate funds services such as: building control, tourism, leisure facilities, community centres, environmental health, arts, events and recreation. More information about rates and what it pays for can be obtained by contacting the local council.

The assessment for the year 2025/2026 is c.f 1,736.03

### **VIEWING**

By appointment with RODGERS & BROWNE.



Total Area: 144.4 m² ... 1555 ft²

All measurements are approximate and for display purposes only



Sales Lettings Property Management

EXPERIENCE | EXPERTISE | RESULTS

76 High Street, Holywood, BT18 9AE T (028) 9042 1414 F (028) 9042 1400

info@rodgersandbrowne.co.uk

rodgersandbrowne.co.uk





#### Disclaimer

These particulars do not constitute any part of an offer or Contract. None of the statements contained in these details are to be relied on as statements or representations of fact and intending purchasers must satisfy themselves by inspection or otherwise as to the correctness of each of the statements contained herein. None of the appliances in this property have been tested and no warranty is given regarding their useful life. Neither the Vendor nor RODGERS & BROWNE (or its employees) makes, gives or implies any representations or warranty whatever in relation to this property. All dimensions are approximate. Floor plans are not to scale, are for identification purposes only and must not be used for ordering / purchasing floor coverings.