

Location

Crescent Link Retail Park is positioned approximately 3km (1.8m) to the east of the city centre, across the RiverFoyle on the south eastern side of the A514 Crescent Link Road. Crescent Link is the dominant retail park in the catchment, providing a significant critical mass of retail warehousing with 24,620m² (265,000ft²).



Car Journey

90 mins 10 mins from Belfast City Centre



Bus Journey

20 mins from City Centre



Derry/Londonderry

Derry/Londonderry has been one of Ireland's fastest growing cities for over 25 years.

Derry/Londonderry is designated the regional city for the north west and is the second largest city in Northern Ireland with a district population of 149,000.

Situated close to the border with the Republic of Ireland, the city benefits from excellent road communications, with access from Belfast via the M2 and M22 motorways.

The A2 runs to the north east linking with Limavady and Coleraine via the A37. The A5 links with Strabane, Omagh and on to Dublin, whilst the N13 connects to Letterkenny and Donegal.

The city has a large student population, with over 30,000 students in further and higher education. Ulster University (Magee Campus) and Northwest Regional College provide a robust talent base and recruitment pool for businesses located in the city.



150k

Resident population within 30 mins (83k within 15 mins)



£197

Annual Furniture spend per head within 15 mins – 1% above NI average



£544m

Non-Grocery spend within 30 mins (£314m within 15 mins)



22%

Of households are AB - 27% above NI average



33%

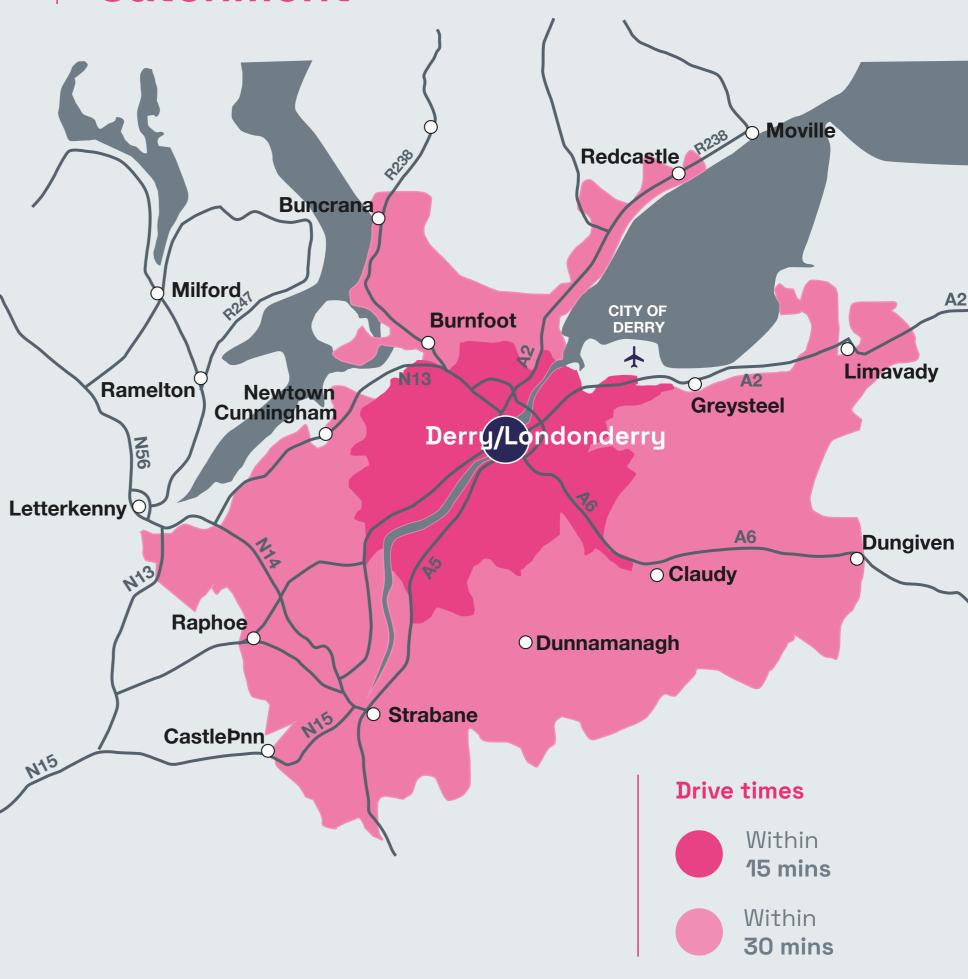
Of households within 30 minutes are family lifestage - 6% above NI average



30,000

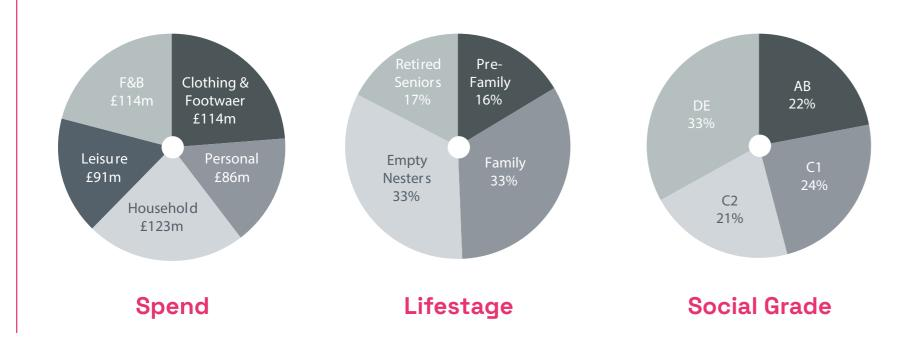
Students in further and higher education

Catchment



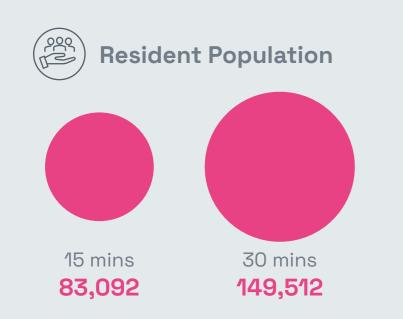
Spending Data

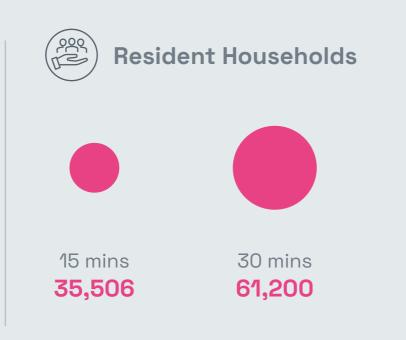
There is 544m of Non-Grocery spend in the catchment. Furniture spend per person is 1% above national average.

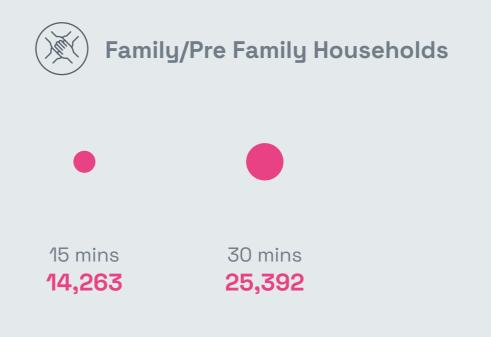




Key Demographics









Trader Plan

Crescent Retail Park, Crescent Link, Derry/Londonderry BT47 6SA



Gross Internal Area

265,436 sq²



Parking

1,200 spaces



Retail Occupiers







ATMs



Night Security



Commercial Agents



Finch

02890 446 495 www.finchcre.com

Nicky Finnieston m/ 07771 988 007 e/ nicky@finchcre.com



Savills

02890 267 820 www.savills.ie

Paul Wilson

m/ 07775 587 235

e/ paul.wilson@savills.ie

Jonathan Brown

m/ 07930 336 192

e/jonathan.brown@savills.ie

Disclaime

The Directors of Finch and Savills for themselves and for the vendors or lessors of this property whose agents they are give notice that (i) the particulars are set out as a general outline only for the guidance of intended purchasers or lessors, and do not constitute part of, an o er or contract; (ii) all descriptions, references to condition and necessary permissions for use and occupation, and other details are given without responsibility and any intending purchasers or tenants should not rely on them as statements or representations of fact but must satisfy themselves by inspection or otherwise as to the correctness of each of them; (iii) no person in the employment of the Directors of Savills and Finch has any authority to make or give any representation or warranty whatever in relation to the property.

EPC Certificates

EPC certificates are available on request from Finch or Savills.

