

LISBURN ROAD BRANCH

601 Lisburn Road, Belfast, BT9 7GS

028 9066 1929 lisburnroad@ulsterpropertysales.co.uk


NETWORK STRENGTH - LOCAL KNOWLEDGE



The Old Rectory, 148 Malone Road, Belfast, BT9 5LH Price Guide £950,000

Located on the Malone Road, we are pleased to offer for sale this most substantial eleven bedroom Victorian detached house which has successfully traded as an established guest house and is equally suitable as a large private residence. Offering generously proportioned and well presented accommodation extending to approx. 5166 square ft. The Old Rectory enjoys a prime corner site along one of the main arterial routes into Belfast City Centre and is well connected to excellent transport links. This is an unique opportunity to purchase an outstanding home with potential for other uses, subject to obtaining necessary consents.

- A Beautiful Detached Victorian Residence Designed In 1896
- Suitable For A Range Of Uses Subject To The Necessary Planning Permissions
- Kitchen & Spacious Utility Room, Ample Storage Facilities Throughout
- Front Driveway With Ample Parking Space
- Successful Guest House For 30 Years
- · Eleven Bedrooms, Eight Bathrooms
- Oil Fired Central Heating, Mainly Hardwood Sliding Sash Windows, Stain Glass Window Detailing
- Substantial Corner Site Surrounded By Mature Trees, Plants & Greenery, Enclosed South Facing Garden To Side & Rear In Lawn



THE ACCOMMODATION COMPRISES ON THE GROUND FLOOR ENTRANCE PORCH



Hardwood front door, original tiled floor.

RECEPTION HALL



STUDY 6'6" x 4'0 (1.98m x 1.22m) DINING ROOM 20'11" x 14'1" (6.4 x 4.3)



Original stain glass windows, cornicing & ceiling rose., fireplace. Bay window. Vertically sliding door which opens to lounge.

LOUNGE 12'1" x 11'5" (3.7 x 3.5)



Solid wood floor, open fire.

KITCHEN 12'9" x 12'1" (3.9 x 3.7)



Range of high and low level units, AGA, granite work surfaces, sink unit, original wood beam, pantry.

UTILITY 12'5" x 8'10" (3.8 x 2.7)



Plumbed for washing machine, tumble dryer & dishwasher, double drainer stainless steel sink unit with mixer tap, tiled flooring.

LIVING ROOM 20'8" x 14'1" (6.3 x 4.3) Double PVC doors to rear garden.

DRESSING ROOM

ENSUITE



Low flush W.C, bidet, pedestal wash hand basin, enclosed shower, tiled floor, part tiled walls.

BEDROOM 16'8" x 16'8" (5.1 x 5.1)



Tiled fireplace, stain glass windows.

ENSUITE SHOWER ROOM

Pedestal wash hand basin, low flush W.C, enclosed shower.

BEDROOM 12'5" x 10'9" (3.8 x 3.3)

ON THE FIRST FLOOR RETURN



Original stain glass feature window.

BATHROOM



Bath with shower over, low flush W.C, pedestal wash hand basin.

SHOWER ROOM



Pedestal wash hand basin, low flush W.C, enclosed shower.

SHOWER ROOM

Pedestal wash hand basin, low flush W.C, enclosed shower.

ON THE FIRST FLOOR

BEDROOM 12'1" x 11'5" (3.7 x 3.5) Built in cupboard.

BEDROOM 13'5" x 11'1" (4.1 x 3.4) Built in cupboard.

BEDROOM 12'1" x 11'5" (3.7 x 3.5)



BEDROOM 18'4" x 13'9" (5.6 x 4.2)



ENSUITE BATHROOM



Bath with shower over, pedestal wash hand basin, low flush W.C, stain glass window.

BEDROOM 17'4" x 16'8" (5.3 x 5.1)



ENSUITE SHOWER ROOM

Pedestal wash hand basin, low flush W.C, enclosed shower.

ON THE SECOND FLOOR RETURN Excellent storage into eaves.

ON THE SECOND FLOOR

LAUNDRY ROOM 11'5" x 9'6" (3.5 x 2.9)

BEDROOM 14'1" x 7'10" (4.3 x 2.4) Wash hand basin.

BEDROOM 12'9" x 11'1" (3.9 x 3.4)

BEDROOM 15'8" x 11'5" (4.8 x 3.5)



ENSUITE SHOWER ROOM Pedestal wash hand basin, low flush W.C, enclosed shower.

BEDROOM 16'8" x 10'2" (5.1 x 3.1)



ENSUITE SHOWER ROOM

Pedestal wash hand basin, low flush W.C, enclosed shower.

OUTSIDE



Extensive corner site surrounded by mature trees, shrubs & greenery. Spacious driveway to front with ample parking and turning space. South facing side garden in lawn.

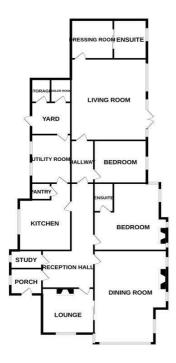


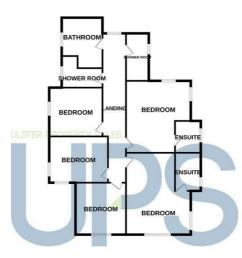
Floor Plan

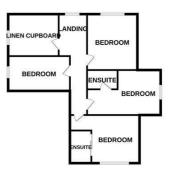
GROUND FLOOR

1ST FLOOR

2ND FLOOR

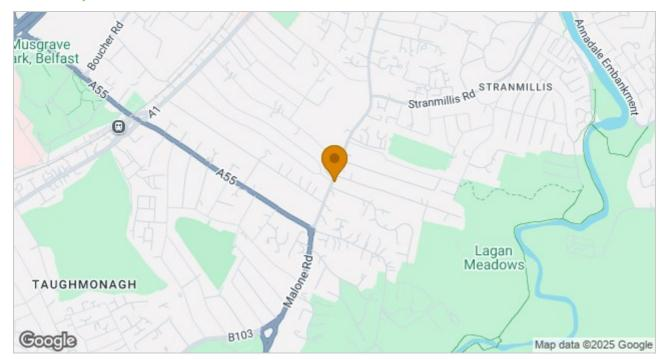






Virins every attempt has been made to ensure the accuracy of the inoupant contained inter, measurements of doors, indovers, corons and any other tems are approximate and no responsibility is taken for any error, omission or mis-statement. This plan is for illustrative purposes only and should be used as such by any prospective purchaser. The services, systems and appliances shown have not been tested and no guarante as to their operability or efficiency can be given. Made with Mercos k 2025

Area Map



These particulars, whilst believed to be accurate are set out as a general outline only for guidance and do not constitute any part of an offer or contract. Intending purchasers should not rely on them as statements of representation of fact, but must satisfy themselves by inspection or otherwise as to their accuracy. No person in this firms employment has the authority to make or give any representation or warranty in respect of the property.

ULSTER PROPERTY SALES.CO.UK

ANDERSONSTOWN 028 9060 5200 BALLYHACKAMORE 028 9047 1515 BALLYNAHINCH 028 9756 1155
 BANGOR
 DONAGHADEE

 028 9127 1185
 028 9188 8000

 CARRICKFERGUS
 DOWNPATRICK

 028 9336 5986
 028 4461 4101

 CAVEHILL
 FORESTSIDE

 028 9072 9270
 028 9064 1264

E GLENGORMLEY 028 9083 3295 X MALONE 028 9066 1929 NEWTOWNARDS 028 9181 1444 RENTAL DIVISION 028 9070 1000



John Thompson trading under licence as Ulster Property Sales (Downpatrick) ®Ulster Property Sales is a Registered Trademark