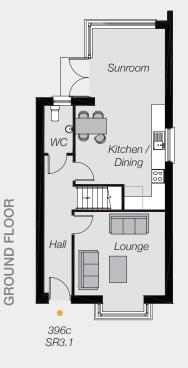
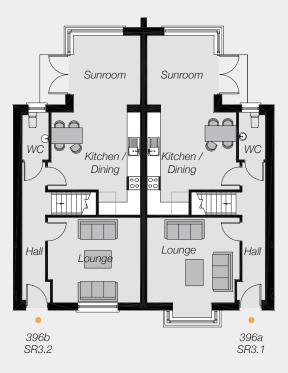




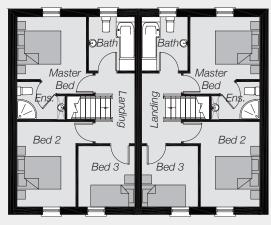
MILLMOUNT QUARRY HEIGHTS PHASE







FIRST FLOOR



## GROUND FLOOR - 396c - SR3.1 FIRST FLOOR - 396c - SR3.1

 Entrance Hall with separate wc
 Master Bed (max)
 11'6" x 10'6"

 Lounge (plus Bay)
 13'3" x 12'3"
 Ensuite

 Kitchen / Dining (max)
 15'3" x 13'3"
 Bedroom 2 (min)
 12'1" x 9'2"

 Sunroom
 10'7" x 10'1"
 Bedroom 3
 8'6" x 8'1"

 Bathroom

TOTAL FLOOR AREA 1,150 sq. ft. approx.

## GROUND FLOOR - 396b - SR3.2 FIRST FLOOR - 396b - SR3.2

Entrance Hall with separate wc		Master Bed (max)	11'4" x 10'2"
Lounge	13'7" x 12'7"	Ensuite	
Kitchen / Dining (max)	15'1" x 12'7"	Bedroom 2 (min)	12'5" x 8'7"
Sunroom	10'1" x 9'9"	Bedroom 3	8'10" x 8'3"
		Bathroom	

TOTAL FLOOR AREA 1,112 sq. ft. approx.

## GROUND FLOOR - 396a - SR3.1 FIRST FLOOR - 396a - SR3.1

 Entrance Hall with separate wc
 Master Bed (max)
 11'4" x 10'2"

 Lounge (plus Bay)
 13'7" x 12'7"
 Ensuite

 Kitchen / Dining (max)
 15'1" x 12'7"
 Bedroom 2 (min)
 12'5" x 8'7"

 Sunroom
 10'1" x 9'9"
 Bedroom 3
 8'10" x 8'3"

 Bathroom

TOTAL FLOOR AREA 1,125 sq. ft. approx.



www.laganhomes.com



Telephone 028 9065 5555 www.reedsrains.co.uk



Telephone 028 9059 5555 www.simonbrien.com