



# 22 OLD CHURCH COURT, PORTSTEWART



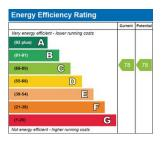


**X3** 



X 1





## 22 OLD CHURCH COURT, PORTSTEWART

This spacious three storey townhouse offers modern living in the heart of Portstewart. Comprising three bedrooms (two with an ensuite) a large open plan kitchen, living & dining areas plus a family bathroom, utility room and integral garage. A paved parking area leads to the garage at the front, while an enclosed patio garden offers a private outdoor space at the rear. Set within the well maintained Old Church Court development, this home is just a short walk from The Promenade, the beach and the many local attractions.

#### **FEATURES**

- Mains gas central heating.
- Double glazing in uPVC frames.
- Enclosed patio garden to the rear.
- Integral garage.
- · Central location.

## ADDITIONAL INFORMATION

TENURE: £TBC

ANNUAL RATES: £1,715.70

ANNUAL SERVICE CHARGE: £351

## SCAN THE QR CODE BELOW FOR FULL DETAILS



## **VIEWING & FURTHER QUERIES**

Philip Tweedie & Company (Portstewart Office) 81 The Promenade Portstewart BT55 7AF

T: 028 7083 5444

E: portstewart@philiptweedie.com

W: www.philiptweedie.com

## **ACCOMMODATION**

## **ENTRANCE HALL**

Tiled floor; spot lighting; large under stair storage; access to the garage.

## **BEDROOM 1**

3.02 m x 3.00 m (9'11" x 9'10")

Double bedroom to the rear; tiled flooring; patio doors to the rear.

## **ENSUITE**

3.01 m x 0.97 m (9'11" x 3'2")

Tiled shower cubicle; toilet; wall mounted wash hand basin; tiled flooring; chrome towel radiator; spot lighting; extractor fan.

## **UTILITY ROOM**

3.02 m x 1.64 m (9'11" x 5'5")

Range of fitted units; stainless steel sink; laminate work surfaces; gas boiler; tiled flooring; door to the rear; plumbed for washing machine.

#### **FIRST FLOOR**

#### **LANDING**

Spot lighting; glass doors to the living area.

#### KITCHEN

3.06 m x 2.50 m (10'0" x 8'2")

Range of fitted units; laminate worksurfaces; stainless steel sink and drainer; electric oven & hob with extractor unit over; integrated fridge freezer and dishwasher; tiled flooring; open to living & dining area.

## LIVING AND DINING AREA

8.34 m x 3.32 m (27'4" x 10'11")

Tiled flooring throughout.

#### **SEPARATE WC**

1.53 m x 1.29 m (5'0" x 4'3")

Toilet; wall mounted wash hand basin; chrome towel radiator; tile flooring; extractor fan.

#### **SECOND FLOOR**

#### LANDING

Spot lighting; store cupboard.

## **BEDROOM 2**

3.24 m x 3.91 m (10'8" x 12'10")

Double bedroom to the front; range of fitted wardrobes.

## **ENSUITE**

3.32 m x 1.02 m (10'11" x 3'4")

Tiled shower cubicle; toilet; wall mounted wash hand basin; tiled flooring; chrome towel radiator; spot lighting; extractor fan.

## BEDROOM 3

3.02 m x 3.33 m (9'11" x 10'11")

Double bedroom to the rear; range of fitted wardrobes.

## **BATHROOM**

3.06 m x 1.81 m (10'0" x 5'11")

Panel bath; vanity unit with wash hand basin; toilet; chrome towel radiator; tiled flooring; spot lighting; extractor fan.

## **EXTERIOR**

## GARAGE

4.97 m x 2.96 m (16'4" x 9'9")

Roller door; concrete flooring; power & light

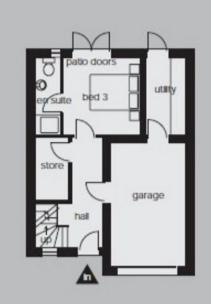
## **OUTDOOR FEATURES**

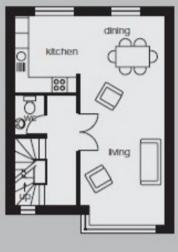
- Fully enclosed patio garden to the rear.
- Outside light & tap.
- Paved parking area to the front.

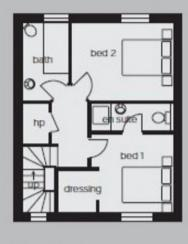




# **FLOORPLAN**







first floor

second floor

## **PHOTOS**













## **PHOTOS**





















