



A STUNNING COLLECTION OF

3 & 4 Bedroom Semi-detached and Detached Homes

Introducing Cherryville View: Where Rural Charm Meets Urban Convenience

Nestled along the picturesque Gilford Road in Lurgan, Cherryville View offers an enchanting blend of serene rural living and modern urban accessibility. This remarkable new build development invites you to experience the best of both worlds, as it seamlessly marries the tranquility of the countryside with the convenience of nearby amenities.

Cherryville View boasts an enviable location, with Lurgan Junior High and Kings Park School just a stone's throw away. This ensures that families can provide their children with quality education without the hassle of long commutes.

A thoughtfully designed enclave, Cherryville View offers an array of new build houses to suit every lifestyle.

From cosy semi-detached homes to spacious detached residences, there's a perfect fit for every type of homebuyer. Each dwelling is crafted with meticulous attention to detail, reflecting both contemporary aesthetics and timeless elegance.



Site Layout (Not to scale)



Specification

Internal Features

- Painted moulded skirting and architrave
- · Internal doors with quality ironmongery
- · Smoke, heat and carbon monoxide detectors
- · Comprehensive range of electrical sockets
- · Connection sockets for BT and terestrial channels
- Provision made for future satellite connections
- · Oil fired central heating with energy efficient boiler
- · Thermostatically controlled radiators

External Features

- · Traditional construction
- High standard of floor, wall and loft insulation to ensure minimal heat loss
- · Maintenance free uPVC energy efficient double glazing
- · Seamless aluminium gutters
- · Front & rear gardens top soiled
- · Timber fencing to rear boundaries where appropriate
- · Feature external lighting to front door and back door
- Stoned driveway



Floor Covering and Tiling

- Ceramic wall and floor tiling to kitchen/dining areas
- · Ceramic floor tiling to bathrooms, en-suites and WC
- · Full height tiling to shower enclosures
- Splash back tiling to bathroom, en-suites and wash hand basins and bath
- Carpeting to lounge, bedrooms, hall, stairs and landing

Bathroom, En-suite and WC

- · Contemporary white designer sanitary ware
- · Energy efficient down lighting to ceiling

Warranty

All homes will come with a 10 year NHBC warranty

Kitchen

- A choice of quality kitchen doors, work top finishes and handles will be available
- Energy efficient down lighting to celings





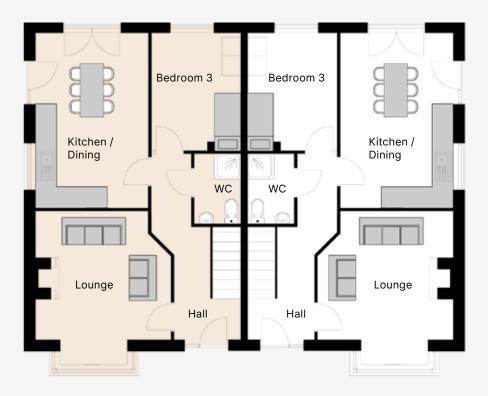
Room	m	ft
Lounge	4.8 × 4.2	15'10" × 13'11"
Hall	2.1 × 5.8	6'10" × 19'1"
Kitchen / Dining	3.5 x 5.5	11′7" × 18′0"
WC	1.4 x 2.2	4'9" x 7'2"
Bedroom 3	2.8 × 3.7	9'2" x 12'1"

First Floor

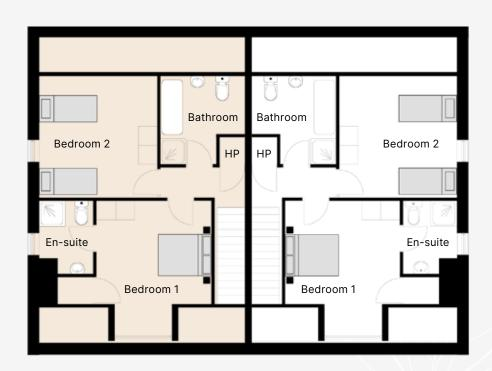
Room	m	ft
Bedroom 1	3.6 x 4.2	11'10" x 13'10"
En-suite	1.7 x 1.8	5'7" × 5'11"
Bedroom 2	3.7 × 3.8	12'2" × 12'6"
Bathroom	2.6 x 2.7	8'8" x 9'1"



Total Floor Area: $1196 \, \mathrm{sq} \, \mathrm{ft}$



First Floor





The Maple 3 Bedroom Semi-detached

Ground Floor

Room	m	ft
Lounge	3.5×5.7	11'9" x 18'8"
Hall	2.0 x 5.7	6'10" x 18'8"
Kitchen / Dining	4.2 x 5.7	13'11" x 18'11"
WC	0.9 x 1.8	2'9" x 5'9"

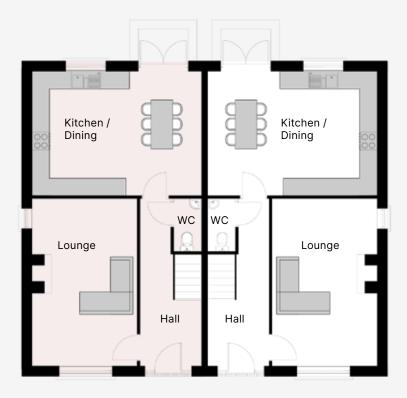
First Floor

Room	m	ft
Bedroom 1	3.6 × 4.3	11'11" x 14'3"
En-suite	1.1 × 2.7	3'7" x 8'10"
Bedroom 2	3.3 × 4.3	10'11" × 14'4"
Bedroom 3	2.3×3.3	7'8" x 10'10"
Bathroom	2.0 x 3.3	6'9" x 10'4"

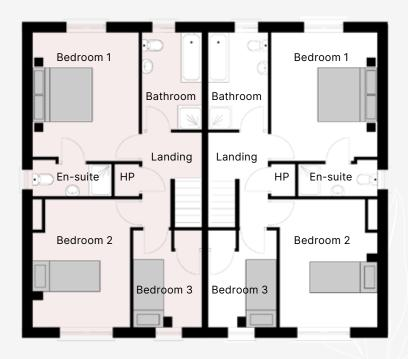


Total Floor Area:

 $1248\,\mathrm{sq\,ft}$



First Floor





Room	m	ft
Lounge	4.8 x 4.7	15'11" x 15'7"
Hall	2.3 x 5.2	7'7" x 17'3"
Utility	3.1. x 1.7	10'4" 5'7"
WC	1.2 x 1.4	4'1" x 4'7"
Kitchen / Dining	8.1 x 7.2	26'7" x 23'10"
Sunroom (Optional)	3.2 × 3.7	10'8" x 12'5"

First Floor

Room	m	ft
Bedroom 1	3.7 × 4.7	12'4" × 15'7"
En-suite	1.2 x 2.6	3'11" × 8'10"
Bedroom 2	3.3 x 4	11'1" × 13'1"
Bedroom 3	4.6 x 3.3	15'3" x 11'1"
Bedroom 4	3 x 3.7	10'0" x 12'5"
Bathroom	2.3 × 2.6	7′6″ x 8′9″







First Floor





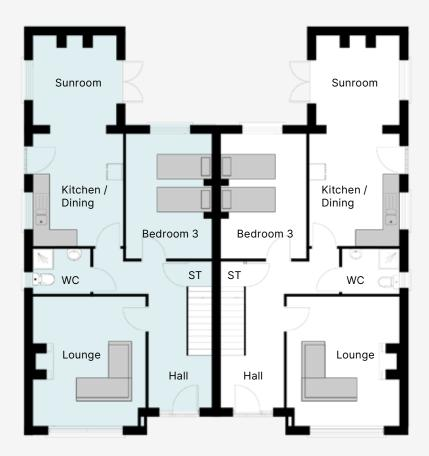
Room	m	ft
Lounge	4.1 × 4.7	13'6" × 15'7"
Hall	2.3 x 5.3	7'7" x 17'7"
Kitchen / Dining	4.4 × 3.3	14'6" x 10'10"
WC	2.1 x 1.6	6'8" x 5'2"
Bedroom 3	3.1 × 4.5	10'4" × 15'0"
Sunroom (Optional)	3.2 x 3	10'9" x 10'0"

First Floor

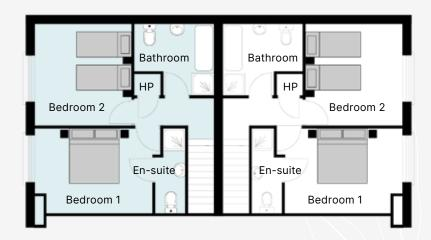
Room	m	ft
Bedroom 1	3.0 x 4.2	10'2" x 14'0"
En-suite	1.0 × 3.0	3'2" x 9'8"
Bedroom 2	3.5 x 3.7	11'6" x 12'2"
Bathroom	2.6 x 2.8	8'7" 9'5"







First Floor



Location

(Not to scale)



SELLING AGENT

Robert Wilson

ESTATE AGENCY GROUP

028 3832 1344



These particulars do not constitute any part of an offer or contract. None of the statements contained in these particulars are to be relied on as statements or representations of fact and intending purchasers must satisfy themselves by inspection or otherwise as to the correctness of each of the statements contained in these particulars. Configurations of kitchens, bathrooms and wardrobes etc, may be subject to alteration from those illustrated without prior notification. Purchasers should satisfy themselves as to the current specification at the time of booking. The vendor does not take or give, and neither the selling agent, nor any person in their employment, has the authority to make any representation or warranty in relation to any property. Artists impressions and photographs are for illustration purpose only. Plans are not to scale and all dimensions shown are approximate.