





Welcome home.

A select development of 22 homes for modern living. 3 + 4 bedroom detached and semi-detached homes.





SITE 11 C2 SITE 07 SITE 08 SITE 06 SITE 16 SITE 12 В SITE 13 SITE 17 SITE 02 SITE 05 SITE 20 SITE 21 SITE 09 SITE 10 SITE 19 SITE 22



Style A

3 Bedroom Semi-Detached



Style B

4 Bedroom Semi-Detached



Style C

4 Bedroom Detached



Style C2

4 Bedroom Detached



Style D

4 Bedroom Detached



Style E

4 Bedroom Detached



Style G

4 Bedroom Detached



Garage



Sun Lounge



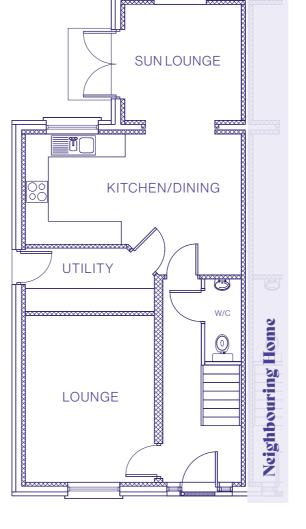
Style A

Three Bedroom Semi-Detached Home

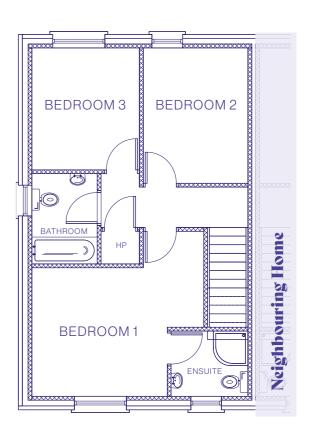
with spacious lounge, open plan kitchen, dining, sun lounge with utility room leading through to side access & WC off hallway. Upstairs benefits from 3 spacious bedrooms with master incorporating en-suite shower room & separate family bathroom.

Render Finish Site Numbers 7, 8, 9, 10

Ground Floor



First Floor



Dimensions

Sun	Lounge

Buil Louinge	
3.03m x 3.04m	9'11" x 9'11"
Kitchen/Dining	
3.68m (max) x 5.63m	18' 5" (max) x 12' 0"
Utility	
3.36m (max) x 1.65m	11'0" (max) x 5'5"
Lounge	
3.36m x 4.35m	11' 0" x 14' 3"
Bedroom 1	
4.48m x 3.35m (Max)	14' 8" x 10' 11"
Ensuite	
2m x 1.7m	6'6"x5'6"
Bedroom 2	
2.73m x 3.53m	8'11" x 11'6"
Bedroom 3	
2.80m x 3.18m	9°2" x 10°5"
Bathroom	
1.70m x 2.35m	5'6"×7'8"



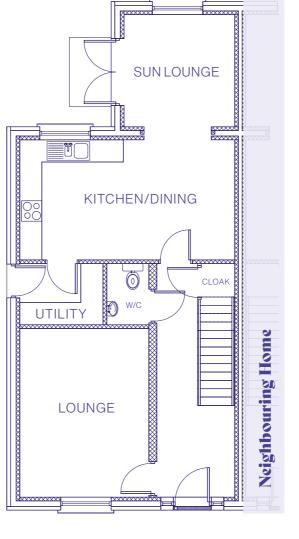
Style B

Four Bedroom Semi-Detached Home

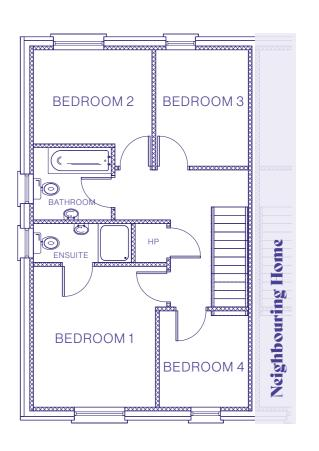
with spacious lounge, open plan kitchen, dining, sun lounge with utility room leading through to side access & WC off hallway. Upstairs benefits from 3 spacious bedrooms with master incorporating en-suite shower room & separate family bathroom.

Brick Finish Site Numbers 12, 13, 16, 17, 20, 21

Ground Floor



First Floor



Dimensions

Sun	Lounge	

2.98m x 3.03m	9' 9" x 9' 11"
Kitchen/Dining	
5.80m x 3.24m	19'0" x 10'7"
Utility	
2.25m x 1.65m	7' 4" x 5' 5"
Lounge	
3.48m x 4.55m	11' 5" × 14' 11"
Bedroom 1	
3.30m x 3.80m	10' 9" x 12' 5"
Ensuite	
2.65m x 1.05m	8'8" x 3'5"
Bedroom 2	
3.20m x 2.54m	10' 6" x 8' 4"
Bedroom 3	
2.50m x 3.14m	8' 2" x 10' 3"
Bedroom 4	
2.40m x 2.60m	6'10" x 6'4"
Bathroom	
2.10m x 1.95m	7'10" x 8'6"



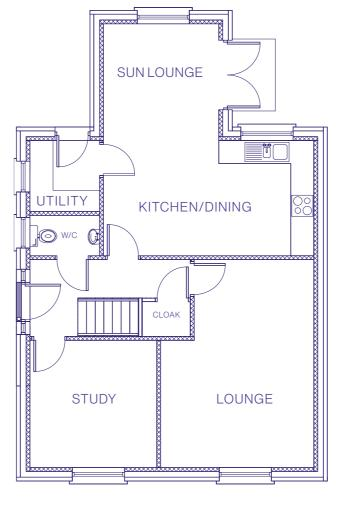
Style C

Four Bedroom Detached Home

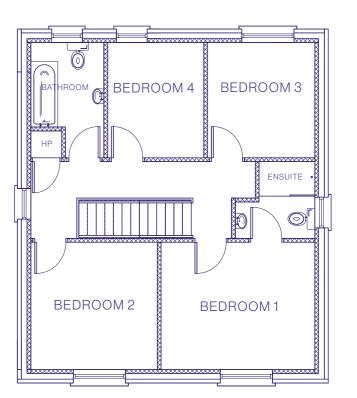
with spacious lounge, study/ family room, open plan kitchen, dining, sun lounge with utility room leading through to rear access & WC off hallway. Upstairs benefits from 4 spacious bedrooms with master incorporating en-suite shower room & separate family bathroom.

Brick Finish Site Numbers 3,

Ground Floor



First Floor



Dimensions

-	Lounge	
ш	Mulipe	

1.90m x 3.00m (max)

Sun Louige	
3.00m x 3.04m	9'10"×9'11"
Kitchen/Dining	
5.48m x 3.00m	17'11" x 9'10"
Utility	
1.81m x 1.90m	5'11" x 6'2"
Lounge	
3.99m (max) x 5.41m (max)	13'11" x 17' 9"
Study	
3.30m x 3.31m	10'9"×10'10"
Bedroom 1	
4.00m x 3.32m	13'1" x 10'10"
Ensuite	
2.07m (max) x 2.00m	6'9" (max) x 6'6"
Bedroom 2	
3.29m x 3.32m	10'9"×10'10"
Bedroom 3	
2.79m x 3.00m	9'1" x 9'10"
Bedroom 4	
2.50m x 3.00m	8'2"×9'10"
Bathroom	

6' 2" x 9' 10" (max)



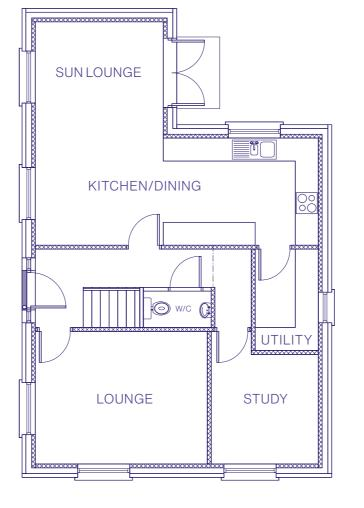
Style C2

Four Bedroom Detached Home

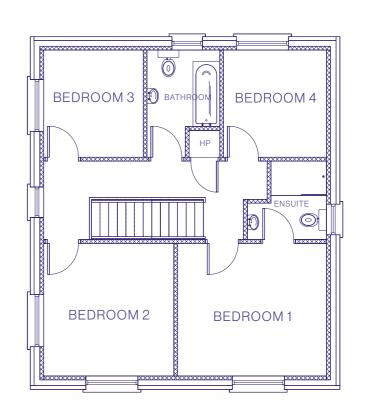
with spacious lounge, study/ family room, open plan kitchen, dining, sun lounge with utility room & WC off hallway. Upstairs benefits from 4 spacious bedrooms with master incorporating en-suite shower room & separate family bathroom.

Brick Finish Site Numbers 6, 11

Ground Floor



First Floor



Dimensions

	_	
m	Lounge	

10'11" x 9'11"
24'3"x9'2"
5'5" x 8'8"
14' 8" x 11' 4"
9'2"×9'4"
12'9" x 11'4"
6' 2" (max) x 9' 2"
11' 1" × 11' 4"
8'9"x9'2"
8'6" x 9'2"
8'6"x9'2"



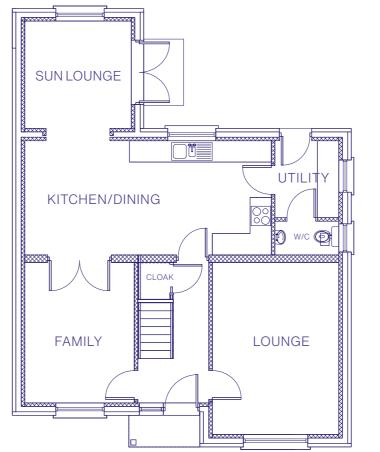
Style D

Four Bedroom Detached Home

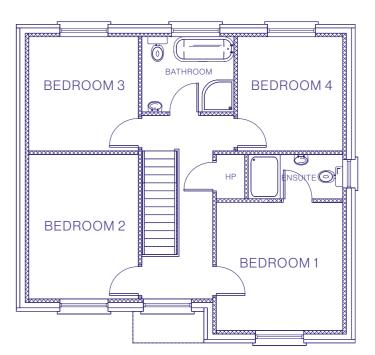
with spacious lounge, family room, open plan kitchen, dining, sun lounge with utility room leading through to rear access & WC off hallway. Upstairs benefits from 4 spacious bedrooms with master incorporating en-suite shower room & separate family bathroom.

Brick Finish Site Numbers 2, 15, 19

Ground Floor



First Floor



Dimensions

Sun Lounge
3.00m x 3.03m

0.00.117.0.00111	0.07.0
Family Area	
3.09m x 3.96m	10' 1" × 12' 11"
Kitchen/Dining	
6.95m x 3.22m	22'9"×10'6"
Utility	
1.80m x 2.17m	5′10″ x 7′1″
Lounge	
3.57m x 4.85m	11' 8" x 15' 10"
Bedroom 1	
3.57m x 3.61m	11'8" x 11'10"
Ensuite	
2.67m x 1.25m	8'8" x 4'1"
Bedroom 2	
3.09m x 4.07m	10' 1" × 13' 4"
Bedroom 3	
3.09m x 3.22m	10' 1" × 10' 6"
Bedroom 4	
2.96m x 3.22m	9'8" x 10'6"
Bathroom	
2.60m x 2.12m	8' 6" x 6' 11"

9'10" x 9'11"



Style E

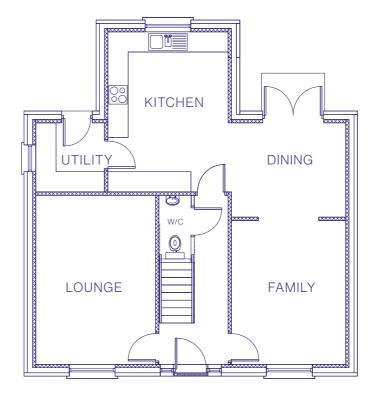
Four Bedroom Detached Home

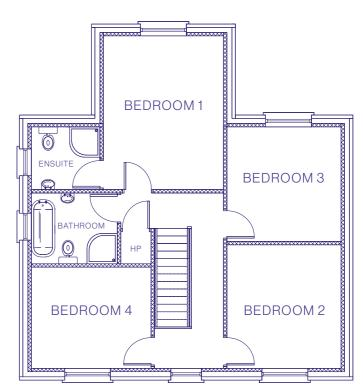
with spacious lounge, family room flows into open plan kitchen, dining, with utility room leading through to rear access & WC off hallway. Upstairs benefits from 4 spacious bedrooms with master incorporating en-suite shower room & separate family bathroom.

Brick Finish Site Numbers 1, 4, 14, 18

Ground Floor

First Floor





Dimensions

	-	

3.39m x 4.27m	11' 1" x 13' 11"
Kitchen/Dining	

7.05m x 4.75m (L-shaped)	23' 1" x 11' 8" (L)

Utility

04m x 2 05m	6'8" x 6'8"

Lounge

Bedroom 1

3.57m x 4.56m	11' 8" x 14' 11
3.3/111X 4.30111	11 O X 14 11

Ensuite

2.04m x 1.86m	6'8"x6'1"

Bedroom 2

3.39m x 3.67m	11' 1" × 12' 0'

Bedroom 3

Bedroom 4

3.55m x 3.00m 11'7" x 9'10"

11' 1" × 11' 1"

Bathroom

2.55m x 2.10m	8'4"x6'	10



Style G

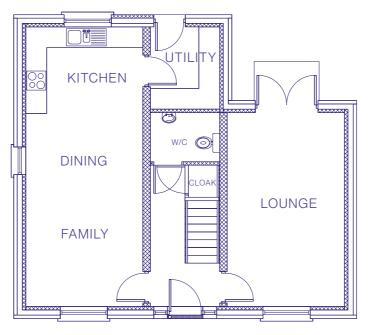
Four Bedroom Detached Home

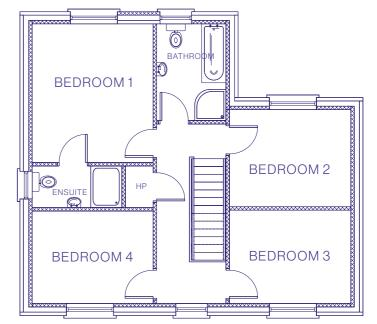
with spacious lounge, family room, open plan kitchen, dining, with utility room leading through to rear access & WC off hallway. Upstairs benefits from 4 spacious bedrooms with master incorporating en-suite shower room & separate family bathroom.

Brick Finish Site Numbers 22

Ground Floor

First Floor





Dimensions

Kitchen/Living/Dining

	9	
3.38m x 8.07m		11' 0" x 26' 5"
Utility		
2.00m x 2.38m		6'6"x7'9"
Lounge		
3.39m x 5.59m		11' 1" × 18' 4"
Bedroom 1		
3.49m x 4.00m		11' 5" x 13'
Ensuite		
2.59m x 1.20m		8' 6" x 3' 11"
Bedroom 2		
3.50m x 2.80m		11'5" x 9'2"
Bedroom 3		
3.50m x 2.69m		11'5" x 8'9"
Bedroom 4		
3.49m x 2.67m		11' 5" x 8' 8"
Bathroom		
2.00m x 2.79m		6' 6" x 9' 1"







Garage

Some styles have space which allow you to add a garage to your new home. Please ask our agents if your site is suitable.

Sun Lounge

Some styles also have a sun lounge added to allow you to enjoy open plan living. Please check your preferred site for details.



A warm welcome awaits you in Comber.

Comber is ideally located, just 10 miles east of Belfast, making it the perfect location for commuters and families alike. Live among the rich history, scenic beauty, and friendly community.

At Castlelodge Park everything you need is within walking distance. You also have fantastic transport links to take you further afield.

Castlelodge Park

Scenic Location

Comber is located in the picturesque countryside of County Down, which offers stunning views and plenty of outdoor activities like hiking, fishing, golfing and cycling.

Quality of Life

Comber is a quiet and peaceful town with a strong sense of community.

Residents enjoy a high quality of life and a low cost of living compared to larger cities.

Education

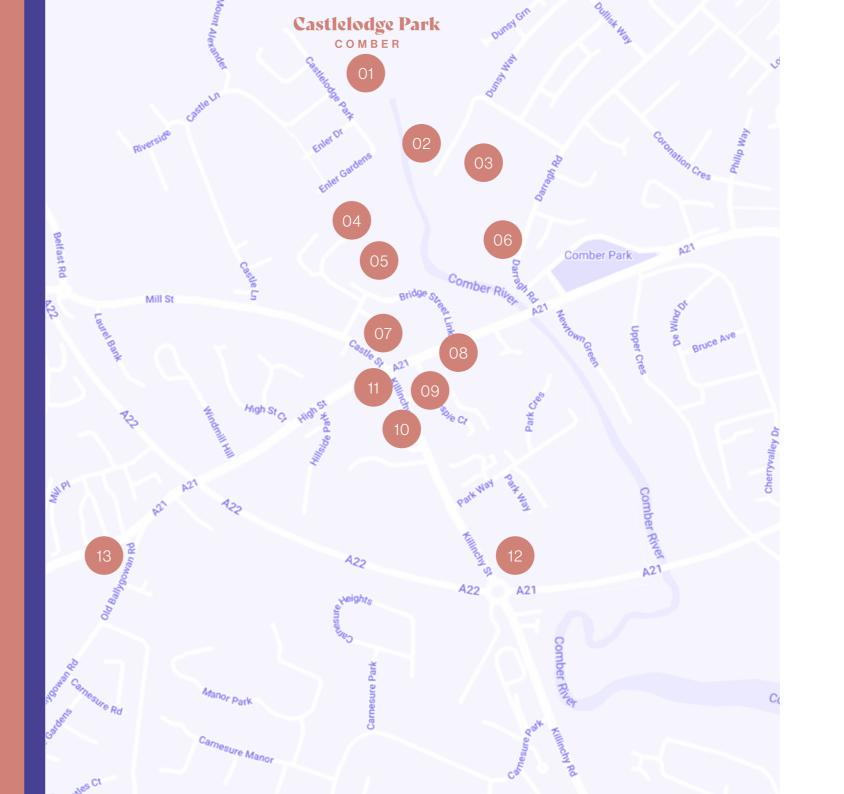
Comber has several highly rated and renowned primary and secondary schools as well as a further education college located nearby in Newtownards. Access to many of the top grammar schools in the surrounding and Greater Belfast area are easily accessible from Comber town centre.

Proximity to Belfast

Comber is located within easy commuting distance of the vibrant city of Belfast, by both car and public transport, which offers a wide range of employment opportunities, cultural attractions and entertainment options.

Historical Significance

Comber is steeped in history dating back to the 17th Century and is home to several historic landmarks and buildings. It is most famous for being the birthplace of Thomas Andrews, born in 1873, the RMS Titanic's shipbuilder, who died in the sinking of the Titanic in 1912.



On Your Doorstep

- 01. Castlelodge Park
- 02. Access to River Walk
- 03. Nendrum College
- 04. Comber Cricket Club
- 05. Comber Leisure Centre
- 06. Comber Primary School
- 07. Supermarket
- 08. No 14 Georgian House Restaurant
- 09. Comber Square
- 10. Sugarcane Cafe
- 11. McBride's on the Square
- 2. St Mary's Primary School
- 13. Andrew's Memorial Primary School

A Short Drive Away

Newtownards 5 miles
Killinchy 6 miles
Ulster Hospital 5 miles
City Airport 9 miles
Bangor 9 miles
Belfast 10 miles

Places of Interest

Comber Greenway 1mile Castle Espie 3 miles Island Hill Causeway 3 miles Poacher's Pocket 4 miles Omniplex Dundonald 5 miles Knock Golf Club 5 miles Balloo House 6 miles Daft Eddy's 7 miles

Specification of your new home.

We aim to provide you with a home of fine appearance, maximum comfort and ease of maintenance.

astlelodge Park

External Features

- Energy efficient traditional masonry construction with brick & render to selected areas
- Solid concrete floors to both ground and first floor maximising insulation and minimising sound transmission
- Black seamless aluminium rainwater goods, with black uPVC Downpipes
- Double glazed windows with sills
- GRP Composite front door with a 5 point system
- High standard of floor, wall and loft insulation to ensure minimal heat loss
 & maximum efficiency
- Front garden landscaped
- Rear garden top soil and sown out
- Paved patio to rear
- Bitmac parking areas
- Timber fencing and walling to rear boundaries where appropriate
- Outside tap provided

Internal Features

Kitchen

Quality kitchen with choice of units, doors, work tops and handles. Appliances to include cooker, hob, extractor hood, dishwasher and fridge freezer. Plumbed for washing machine and tumble dryer in utility room where applicable. Feature downlighters.

Bathrooms

Pre-selected designer sanitary ware. Chrome towel radiators will be fitted in all bathrooms and ensuite areas.

Floor Coverings & Tiles

- Selection of high quality floor tiling and strategically placed wall tiling
- Choice of quality tiling to hallway, W.C, kitchen, dining, sun lounge and utility (If applicable)
- Choice of quality Wood effect laminate flooring in lounge
- Choice of quality carpets to bedrooms, stairs & landing

Internal Finishes

- Moulded Skirting & Architrave
- Painted internal doors with quality ironmongery
- Glazed door to lounge with quality ironmongery (if applicable)

- Stairs will incorporate timber stairs, painted newel posts, handrails and balustrades
- Internal walls, ceilings and woodwork painted
- Wall mounted, glass screen, electric, dancing flame effect fire in the lounge. This will have both heat and / or decorative flame options.

Heating & Plumbing

- Underfloor heating (To Detached Houses)
- Pressurised hot and cold water systems, gas fired central heating with energy efficient combi boiler and thermostatically controlled radiators / Heating with time clock

Electricity

Comprehensive range of electrical sockets incorporating USB charging point (pre-selected points), switches, TV & Telephone points. Wiring for future satellite points. Smoke, heat & carbon monoxide detectors. Energy efficient down lighting to kitchen, hall and bathrooms. Feature external light to front and rear.

Fibre to the premises (FTTP) providing ultra-fast broadband speeds subject to the provider you sign up with (broadband service/contract not included).

Additional Information

Additional options may be considered but will only be incorporated into the property if a binding contract is in existence between all parties at the requisite stage of construction

This specification if for guidance only and may be subject to variation. Although every care has been taken to ensure the accuracy of all information given, the contents do not form part of, constitute a representation, warranty, or part of, any contract. The right is reserved to alter or amend any details.

Management Company

A management company may be formed. If so, each purchaser will become a shareholder. An annual service charge may be payable to the management company to allow for all common area to be maintained.

Warranty

White goods carry a 1 year guarantee from date of installation 10 Year Buildmark warranty







Developed by:



www.ballygoodestates.com

Agents



028 9187 8956 www.timmartin.co.uk



Accelerating success.

028 9024 4000 www.colliersni.com

The details enclosed do not constitute any part of an offer or contract. None of the statements contained in this sales brochure is to be relied on as statements or representations of fact and any intending purchaser must satisfy themself by inspection or otherwise as their correctness. Neither the vendor, Estates Agents nor any person employed in the companies has any authority to make or give any representation or warranty whatsoever in relation to this property. All dimensions are approximate and graphic illustrations are for reference purposes only and may be subject to change. Brochure subject to printer errors.

